REVIEW #2B

Circular Dynamics Statics and Torque Work and Energy Harmonic Motion

Circular Dynamics

Circular Motion: Position

• The position vector of an object moving in a circular orbit of radius R y

$$\vec{r}(t) = R\hat{r}(t)$$
• Components:

$$\vec{r}(t) = R\cos\theta(t)\hat{i} + R\sin\theta(t)\hat{j}$$

$$x(t) = R\cos\theta(t)$$

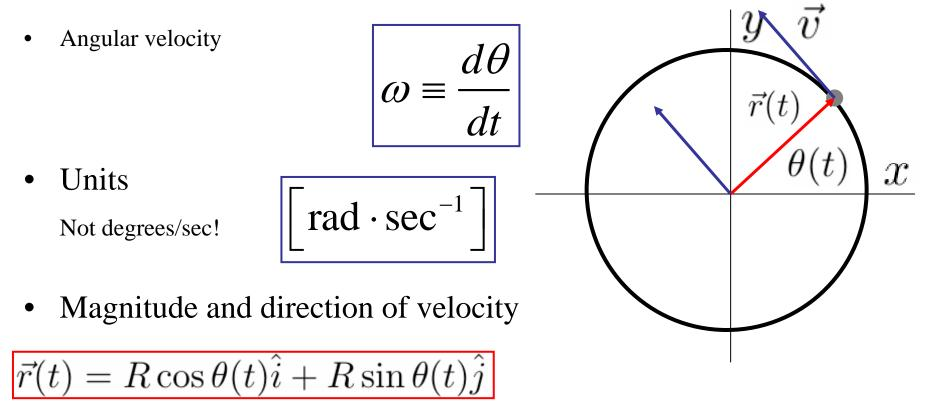
$$y(t) = R\sin\theta(t)$$

$$y(t) = R\sin\theta(t)$$

- The angle $\theta(t)$ is a function of time!
- Uniform Circular motion:

$$\lim_{\Delta t \to 0} \frac{\Delta \theta}{\Delta t} = \frac{d\theta}{dt} = \text{const.}$$

Angular velocity and velocity



$$\vec{v}(t) = \frac{d\vec{r}(t)}{dt} = -R\omega(t)\sin\theta(t)\hat{i} + R\omega(t)\cos\theta(t)\hat{j} \quad |\vec{v}| = R\omega$$

• Period (T) and frequency (f):

$$T = \frac{2\pi}{\omega} \qquad f = \frac{1}{2\pi\omega}$$

Direction of the velocity

• Sequence of chord directions as Δt Δt approaches zero Δt

 $\Delta \vec{r}(t) = \vec{r}(t + \Delta t) - \vec{r}(t)$

The direction of the velocity at time t is perpendicular to the position vector i.e. tangent to the circular orbit!

n of the velocity

$$\vec{r}$$

$$\vec{r}$$

$$\vec{r}(t)$$

$$\vec$$

$$= R\omega(t)(-\sin\theta(t)\hat{i} + \cos\theta(t)\hat{j})$$

$$= R\omega(t)\hat{\theta}$$

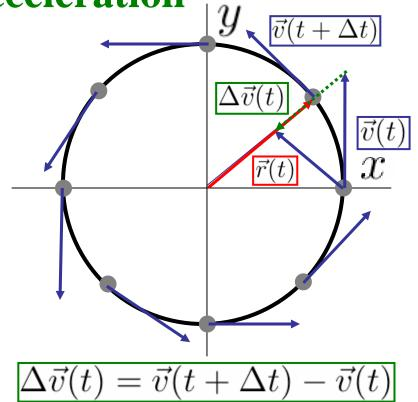
Tangential Velocity

Gives Radial Acceleration

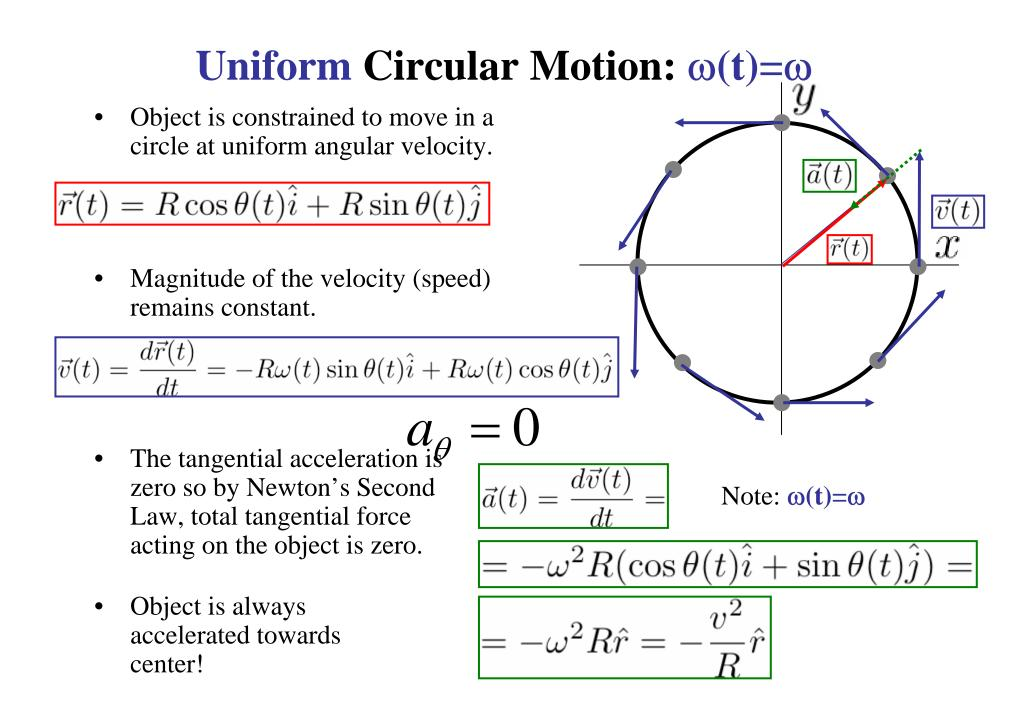
• Direction of velocity is constantly changing

 $\Delta \vec{v}(t) = \vec{v}(t + \Delta t) - \vec{v}(t)$

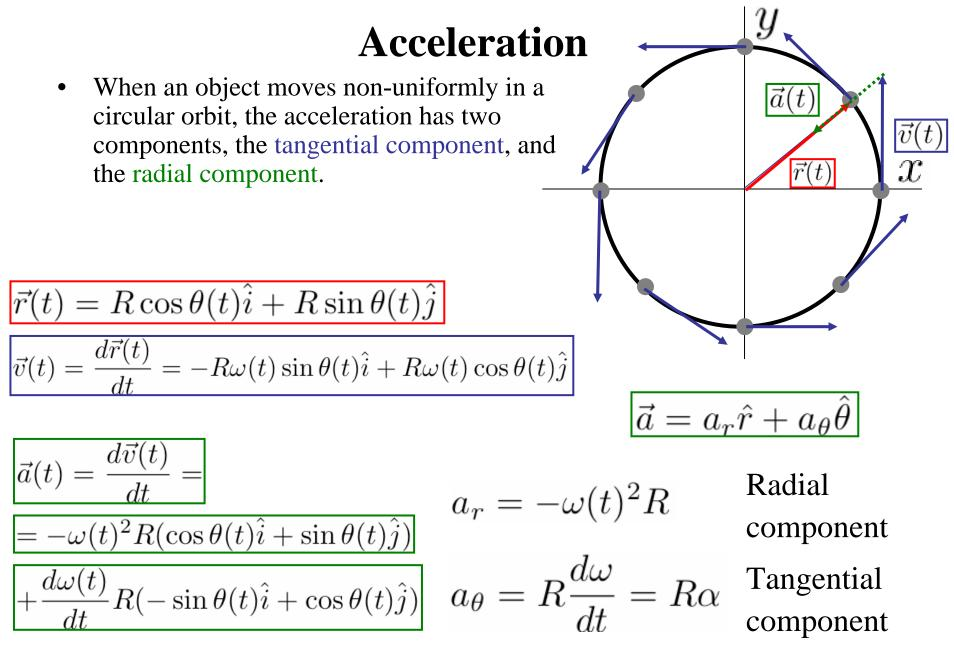
An object traveling with uniform circular motion
 (ω(t)=ω) is always
 accelerating towards the
 center!



$$\vec{a} = \lim_{\Delta t \to 0} \frac{\Delta \vec{v}(t)}{\Delta t} = \frac{d\vec{v}}{dt} = \frac{|\omega|^2}{|\omega|^2} = -\omega^2 R(\cos\theta(t)\hat{i} + \sin\theta(t)\hat{j}) = \frac{|\omega|^2}{|\omega|^2}$$
$$= -\omega^2 R\hat{r} = -\frac{v^2}{R}\hat{r}$$



Non-uniform Circular Motion:



Comparison of linear and circular motion at constant acceleration

• Linear motion • Circular motion

$$a = \text{const.}$$
 $\alpha = \text{const.}$

$$v(t) = v_0 + at$$

$$\omega(t) = \omega_0 + \alpha t$$

$$s(t) = s_0 + v_0 t + \frac{1}{2}at^2$$

$$\theta(t) = \theta_0 + \omega_0 t + \frac{1}{2}\alpha t^2$$

Problem solving strategy involving circular motion

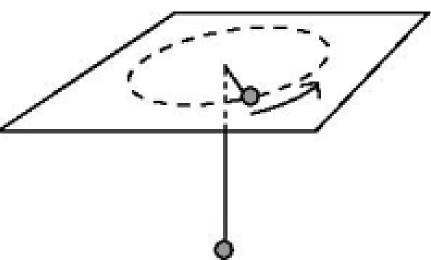
- Always has a component of acceleration pointing radially inward.
- May or may not have tangential component of acceleration.
- Draw a free body diagram for all forces.
- Note: mv²/R is not a force but mass times acceleration and does not appear on force diagram.
- Choose one unit vectors to point in the radial direction.

 $\vec{\mathbf{F}} \stackrel{\perp}{=} m\vec{\mathbf{a}}$ physics mathematics $\hat{\mathbf{r}}: \begin{array}{c} \text{force} \\ \text{decom-} \\ \text{decom-} \\ \text{form} \end{array} \stackrel{\perp}{=} mrd^{2}\theta/dt^{2}$ $\hat{\mathbf{k}}: \begin{array}{c} \text{force} \\ \text{force} \\ \text{diagram} \end{array} = 0$

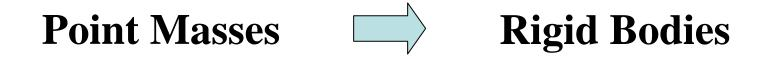
PRS Question

A puck of inertia M is moving in a circle at uniform speed on a frictionless table as shown above. It is held by a string which holds a suspended bob, also of inertia M, at rest below the table. Half of the length of the string is above the tabletop and half below. What is the centripetal acceleration of the moving puck?

- 1. less than g
- 2. g
- 3. greater than g
- 4. zero



Cross Product, Torque, and Static Equilibrium



Generalization of Newton's Laws:

- External forces accelerate the **center of mass**
- External **torques** cause angular acceleration

Torque

Quantitative measure of the tendency of a force to cause or change the rotational motion of a body!

• (1) Magnitude of the torque about S

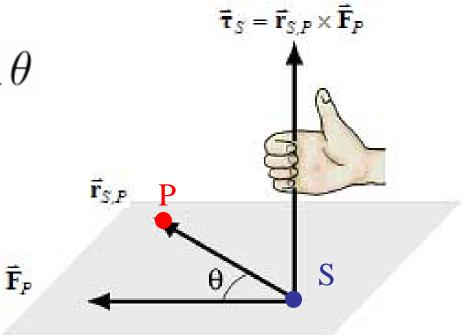
Sign convention:

Counterclockwise always positive!

$$|\vec{\tau}_s| = |\vec{r}_{S,P}| |\vec{F}_P| \sin \theta$$

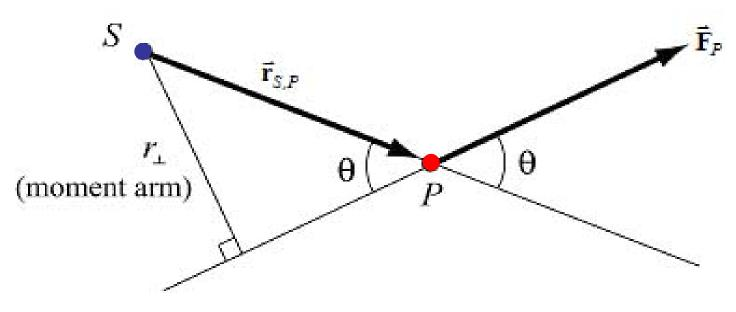
• (2) Direction

$$\vec{\tau}_s = \vec{r}_{S,P} \times \vec{F}_P$$



Moment Arm of the Force

• Moment Arm:

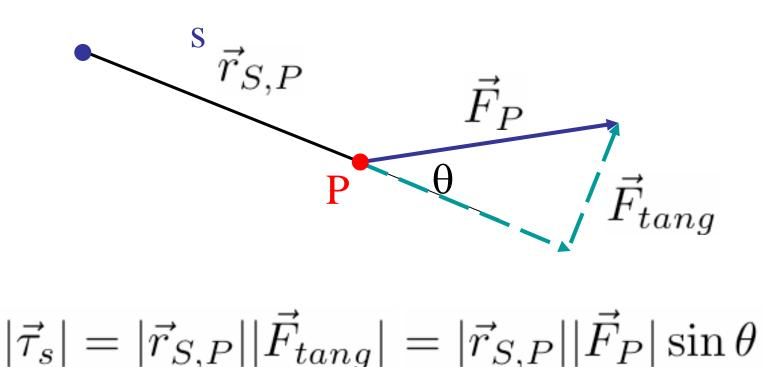


• Torque:

 $|\vec{\tau}_s| = +r_\perp |\vec{F}_P| = |\vec{r}_{S,P}| \sin \theta |\vec{F}_P|$

Torque from Tangential Force

Break the force into components parallel and perpendicular to the displacement of the force from the axis of the torque:



Static Equilibrium

(1) The sum of the forces acting on the rigid body is zero: \rightarrow

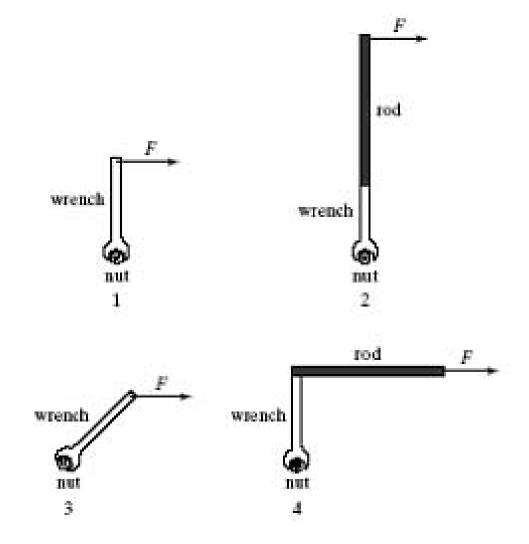
$\Sigma \vec{F} = 0$

(2) The vector sum of the torques about any point S in a rigid body is zero:

$$\quad \Sigma \vec{\tau}_{ip} = 0$$

PRS Question

You are using a wrench to loosen a rusty nut. Which of the arrangements shown is most effective in loosening the nut?



Work, Kinetic Energy, and Power

Work-energy Definitions

$$\frac{1}{2}mv_f^2 = \frac{1}{2}mv_i^2 + F_x(x_f - x_i)$$

Now we give each term a descriptive name:

$$rac{1}{2}mv^2$$
 Kinetic Energy
 $F_x(x_f - x_i)$ Work

Restating the Work-Kinetic Energy relationship conventionally: V = V

$$K_f = K_i + W_{f,i}$$

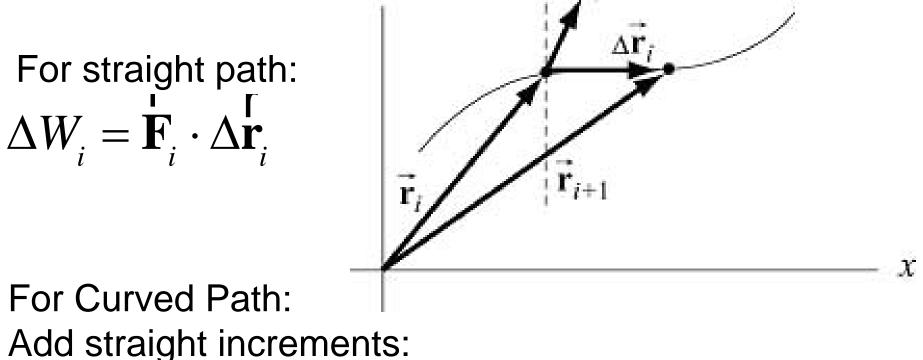
Kinetic energy is a physical quantity that changes due to work

The work $W_{f,i}$ depends on the path to f from i and the force, F_x and the relative direction of the force and the path

The expression for work is only valid for constant force

Work Done Along an Arbitrary Path

Key Idea: Add work along incremental path, proportional to scalar product of force and increment. Result = **line integral**



$$W_{f,o} = \lim_{\substack{N \to \infty \\ |\Delta \mathbf{r}_i| \to 0}} \sum_{i=1}^{i=N} \mathbf{F}_i \cdot \Delta \mathbf{F}_i = \operatorname{Jath}_{r_0}^r \mathbf{F}(\mathbf{r}) \cdot d\mathbf{r}$$

PRS Question on Work

Consider the work associated with three actions that a person might take:

- A. Lift a 4 kg mass from the floor to h=1m
- B. Hold a 5 kg mass 1 m above the floor
- C. Lower a 3 kg mass from h=2m to the floor

Order these actions from greatest to least by the work done:

- 1. A,B,C
- 2. C,B,A
- 3. C,A,B
- 4. A,C,B
- 5. None of above

PRS: Work Due to Friction

A force F_{xa} is applied to a block and causes it to slide from x = 0m to x = 5m and back to x = 3m. The block experiences a friction force, $F_f = 7N$. At the start and finish the block is not moving. The total work done by the friction force on the block is:

- 1. 21j
- 2. 49j
- 3. 56j
- 4. -21j
- 5. -49j
- 6. **-**56j
- 7. Need more information about motion

Instantaneous Power

• limit of the average power

$$P = \lim_{\Delta t \to 0} \frac{\Delta W}{\Delta t} = F_{applied,x} \lim_{\Delta t \to 0} \frac{\Delta x}{\Delta t} = F_{applied,x} v_x$$

Potential Energy Total Mechanical Energy

Mechanical Energy - Model

Only non-conservative Work changes Mechanical Energy

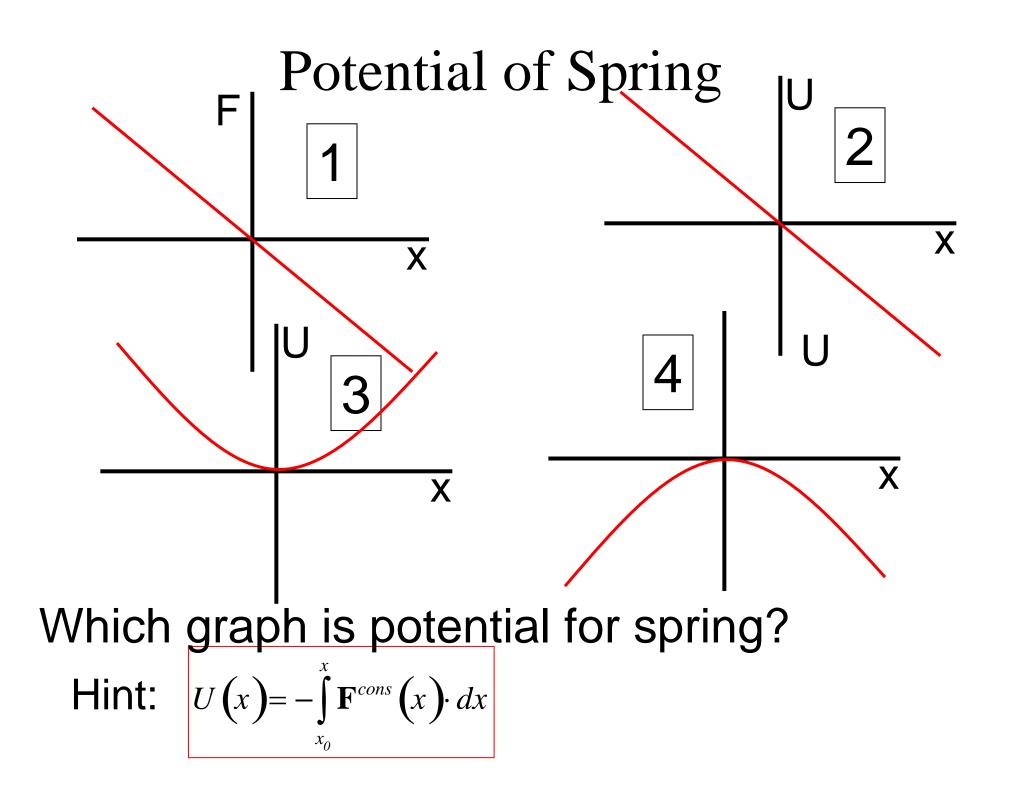
 $E_f \equiv K_f + U(x_f)$ Definition of total Mechanical Energy

$$W_{f,o}^{noncons} = \int_{\mathbf{path}}^{r_f} \mathbf{F}_{noncons} \left(\mathbf{r} \right) d\mathbf{r}$$

Usual Definition but only For non-conservatives

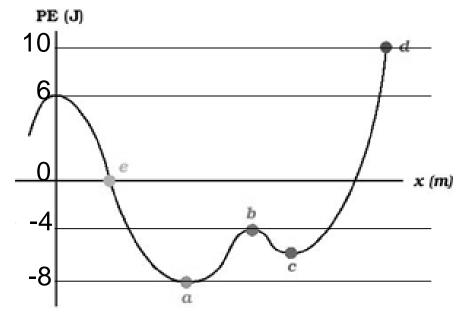
W^{cons} Replaced by Potential Energy (difference)

$$W_{f,i}^{cons} \equiv -U(x_f) + U(x_i)$$



PRS: Energy Curve - Emin

Consider the following sketch of potential energy for a particle as a function of position. There are no dissipative forces or internal sources of energy.



What is the minimum total mechanical energy that the particle can have if you know that it has travelled over the entire region of X shown?

- 1. **-8**
- 2. 6
- 3. 10
- 4. It depends on direction of travel
- 5. Can't say Potential Energy uncertain by a constant

Potential Energy of Spring

 $\dot{\mathbf{F}} = F_x \ddot{\mathbf{q}} = -kx \ddot{\mathbf{q}}$

- Force:
- Work done: $W_{f,0}^{spring} = \int_{-\infty}^{\infty} (-kx) dx = -\frac{1}{2} k \left(x_f^2 - x_0^2 \right)$
- Potential Energy Change:

$$\Delta U_{f,0}^{spring} \equiv -W_{f,0}^{spring} = \frac{1}{2} k \left(x_{f}^{2} - x_{0}^{2} \right)$$

- Pick Potential Zero Point:
- Potential Energy Function

$$U_{spring}(x=0)\equiv 0$$

$$U_{spring}(x) = \frac{1}{2}kx^2$$

Change in Potential Energy: Constant Gravity

$$\mathbf{F}_{grav} = m\mathbf{g} = F_{grav, y}\mathbf{\ddot{g}} = -mg\mathbf{\ddot{g}}$$

Force:

 $W_{gravity} = F_{gravity, y} \Delta y = -mg \Delta y$

Work:

$$\Delta U_{f,0}^{grav} = -W_{f,0}^{grav} = mg\Delta y = mgy_f - mgy_0$$

Potential Energy:

Choice of Zero Point: Whatever "origin" is convenient

$$U^{grav}(y) = mg(y - y_{origin})$$

Potential for uniform gravity:

Change in Potential Energy: Inverse Square Gravity

$$\mathbf{F}_{m_1,m_2} = -\frac{Gm_1m_2}{r^2} \mathbf{\ddot{p}}$$
•Work done: $r_f \mathbf{F} \cdot d\mathbf{r} = \int_{r_0}^{r_f} \left(-\frac{Gm_1m_2}{r^2} \right) dr = \frac{Gm_1m_2}{r} \Big|_{r_0}^{r_f} = Gm_1m_2 \left(\frac{1}{r_f} - \frac{1}{r_0} \right)$
•Potential Energy $\Delta U_{gravity} \equiv -W_{gravity} = -Gm_1m_2 \left(\frac{1}{r_f} - \frac{1}{r_0} \right)$

 Potential Energy Function for Universal Gravity

$$U_{gravity}(\mathbf{r}) = -\frac{Gm_1m_2}{r}$$

• Associated Zero Point: $U_{gravity}(\mathbf{r}) \equiv 0$ as $\mathbf{r} \rightarrow \infty$

Energy Strategies

Hallmarks of Energy:

Kinetic energy depends on speed squared Potential Energy from position-dependent Forces Work by non-conservative forces

- Mechanical Energy changed by W^{non-cons}
- M.E. switches between Kinetic and Potential $K_f + U_f = K_i + U_i + W_{f,i}^{noncons}$
- 1. Identify forces as F^{cons} or F^{non-cons}
- 2. Represent F^{cons} by Potential Energy
- 3. Pick the System
- 4. Select Initial and Final States to simplify algebra
- 5. Evaluate Wnon-cons

Class Problem: Block-Spring Oscillator

Example 1: A block of mass m is attached to a spring and is free to slide along a horizontal frictionless surface. At t = 0 the block-spring system is stretched an amount A from the equilibrium position (x=0) and is released from rest.

What is the speed of the block when it is at the position x (|x| < A)?

Energy Initial and Final

Initial state: at rest with maximum stretch A (take > 0)and initial velocity $v_0 = 0$

- Kinetic energy $K_0 = 0$ since $v_0 = 0$ $K_0 = 0$
- Potential energy
- Mechanical energy

$$U_{0} = \frac{1}{2}kA^{2}$$
$$E_{0} = K_{0} + U_{0} = \frac{1}{2}kA^{2}$$

Final state: position x and speed v(x) (can be > or < 0)

Kinetic energy $K = \frac{1}{2}mv^2$ Potential energy $U = \frac{1}{2}kx^2$ Mechanical energy $E = \frac{1}{2}mv^2$

Mechanical Energy is Constant

Solve for velocity at equilibrium position

$$v^2 = \frac{k}{m} [A^2 - x^2]$$

$$v(x) = \sqrt{\frac{k}{m}[A^2 - x^2]}$$

Problem 2: Position of Oscillator

You must solve the central problem of mechanics: given the force as a function of position, find the position as a function of time.

REMEMBER that $\mathbf{x}(t) = \mathbf{A} \cos[\omega t + \phi]$ Is a valid solution for the position of the oscillator. Adjust A and ϕ to match initial conditions

PRS: Derivative of oscillator position

Motivation: The kinematics of harmonic oscillators involves the derivatives of trigonometric functions and pervades physics.

Find the velocity associated with $x(t) = A \cos[2\pi(t/T)]$

- 1. v(t) = A sin[2π(t/T)]
- 2. $v(t) = -A \sin[2\pi(t/T)]$
- 3. $v(t) = -(2\pi A/T) sin[2\pi(t/T)]$

- 4. $v(t) = -(A/T) \sin[2\pi(t/T)]$
- 5. $v(t) = -(2\pi A/T) \cos[2\pi(t/T)]$
- 6. $v(t) = -(A/T) \cos[2\pi(t/T)]$
- 7. None of above