MIT OpenCourseWare http://ocw.mit.edu

#### 11.479J / 1.851J Water and Sanitation Infrastructure in Developing Countries Spring 2007

For information about citing these materials or our Terms of Use, visit: http://ocw.mit.edu/terms.

#### Household Water Treatment and Safe Storage Technologies

Susan Murcott Week 7, 11.479J / 1.851J March 20, 2007





Engineering Teams in Brazil 1999, 2000

MIT Master of

For more than a decade during the late 80s and 1990s, I worked with Prof. Emeritus Donald Harleman on innovative and low-cost wastewater treatment for the developing world



In 1998, I was an invited guest speaker to the 2<sup>nd</sup> International Women and Water Conference, Kathmandu, Nepal



I learned about the need for safe and accessible water from these Nepali village women Since 1998, about 20 MIT student teams have done engineering thesis and MBA projects on household drinking water treatment and safe storage (HWTS)






# We call this initiative

## **H20-1B**

Clean Water for 1 Billion People



Student's work is primarily field-based engineering research





We have worked with NGOs, municipal governments, research labs and development organizations

## We have been leaders and innovators and in a new area of research and development:

#### **Engineering Design for Developing Countries**

#### especially

Household Water
 Treatment and Safe
 Storage (HWTS)



We have produced a body of material on household water treatment and safe storage:

Theses, group reports, term papers, PowerPoint presentations, videos, articles, peer-reviewed publications and a Web Site:

http://web.mit.edu/watsan

Do HWTS Technologies Detract from Ultimate Goal of Universal Piped Water Provision?

#### Multiple Barrier Approach: A Watershed Systems-based Approach to Water Safety

 "Securing the microbial safety of drinking water supplies is based on the use of multiple barriers, from catchment to consumer, to prevent the contamination of drinking water and to reduce contamination to levels not injurious to health. Safety is increased if multiple barriers are in place, including protection of water resources, proper selection and operation of a series of treatment steps and management of distribution systems (piped or otherwise)."

(WHO, GDWQ, 2004)

Multiple barriers to protect drinking water are applied in various locations

- Watershed (Source) Protection
- Treatment: centralized and decentralized
- <u>Piped Distribution</u>: safe distribution to the public standpipe or home compound
- <u>Non-piped Community and Household</u> <u>Distribution:</u> safe transport from the source to the point-of-use
- <u>Storage</u>: reservoirs, community and home storage

## **HWTS Technologies**


#### Examples of Household Safe Storage and Water Treatment Processes and Systems

- I. Safe Storage
- 1. Plastic or modified clay pot safe storage containers
- <u>II. Disinfection</u>
- 2. Boiling
- 3. Household chlorination
- 4. SODIS and UV disinfection
- III. Particle Removal Technologies
- 5. Cloth Filtration
- 6. Ceramic Filters
  - Candle Filters
  - Pot Filters
- 7. Biosand Filters
- 8. Coagulation/Precipitation Only
- IV. Membrane / Reverse Osmosis
- 9. Membrane, Reverse Osmosis, Ultrafiltration, Nanofiltration
- V Combined Systems
- 10. Coagulation/Precipitation + Chlorine Disinfection (e.g. PUR)
- 11. Filtration + Disinfection + Aesthetics (Hindustan Lever, Pure-it)
- VI. Chemical Removal Systems (not covered in this presentation)

#### CDC Safe Storage Vessel Characteristics

- Standardized volume (10 30 liters), with handles shaped to facilitate transport and use.
- Durable, easy-to-clean material.
- Inlet diameter between 6 and 9 cm
- Durable spout or spigot allowing a discharge rate of 1 liter per 15 seconds at outlet.
- Instructions for use, cleaning container and disinfecting its contents permanently attached to vessel.

Disinfection



### Household Chlorination

 Household Chlorination using locally produced and distributed chlorine solution.

• Safe Water Storage in plastic containers with narrow mouths, secure lids and dispensing spigots to prevent recontamination.

> • Education: Influence hygiene behaviors and increase awareness about the dangers of contaminated water and waterborne disease.

#### The "Safe Water System" Approach

#### Safe Water System Products



#### Pros and Cons of Household Chlorination / "Safe Water System" Approach

- PROS
- Applied properly and with a water that is not excessively turbid, this provides a safe, disinfected water supply
- Residual chlorine is simply measured
- Clinically proven
- Inexpensive

- CONS
- Chlorine taste and smell
- Some customers only use it sporadically, like "medicine" or just for their young children
- Must wait 30 minutes before drinking treated water
- Chlorine availability
- Storage issues

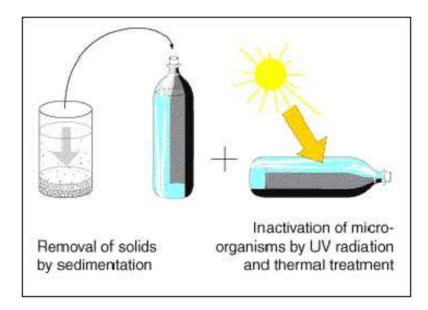
#### Cost = about \$7 to \$10 per family per year

Image removed due to copyright restrictions.

### Solar Disinfection (SODIS)


### What is SODIS?

- PET plastic bottles exposed to solar radiation for 1-2 days to disinfect drinking water
- Variations:
  - Exposure time
  - Clear, black or reflective surface



## SODIS

- SODIS was invented by Prof. A. Acra et al. of American University of Beirut, Lebanon in 1982.
- Researchers at the Swiss Federal Institute of Environmental Science and Technology (ETH-EAWAG/SANDEC) took up extensive studies of SODIS beginning in 1991.
- MIT students have investigated SODIS in Nepal and Haiti since 1999.





#### Pros and Cons of Solar Disinfection


- PROS
- Scientifically proven
- Highly effective against a wide range of microbial contaminants
- PET plastic bottles widely available


- CONS
- User acceptance and sustained behavior change?
- Weather dependency
- Must expose bottles
   1 day for safe water
- Users in hot climates may reject hot water
- Cost = about \$1 per family per year

Photographs removed due to copyright restrictions.

#### UV Lamp Disinfection

Filters





#### Cloth Filtration for Guinea Worm or Cholera Removal


### Pros and Cons of Cloth Filters

- PROS
- Effective at removal of guinea worm
- Simple and readily available

- CONS
- Must be kept clean so as not to be a source of other microbial contamination
- Does not address other possible contaminants of concern

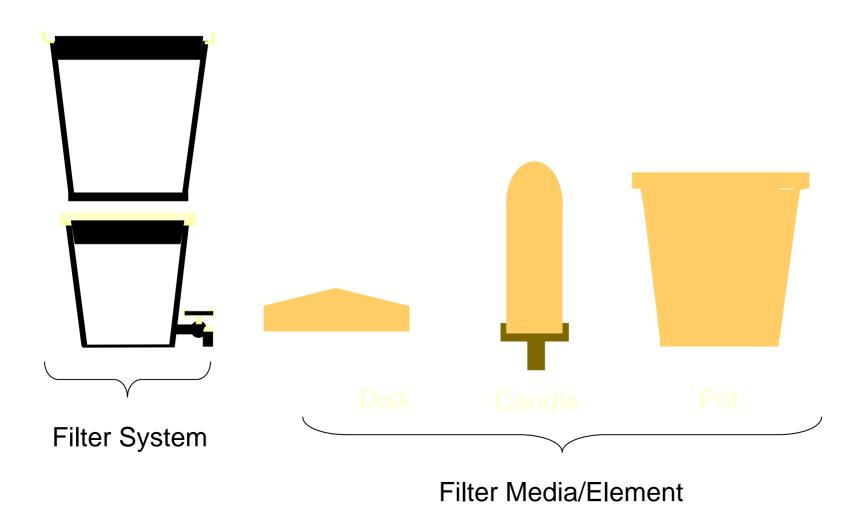
$$Cost = $0.10 - 1.00$$

## Ceramic Filters





#### **Ceramic Water Filter Types**



### Pros and Cons of Ceramic Filters

- PROS
- About 90 99% removal of bacteria
- Can be constructed of local materials (clay, sand, concrete, plastic) by local producers and create local jobs

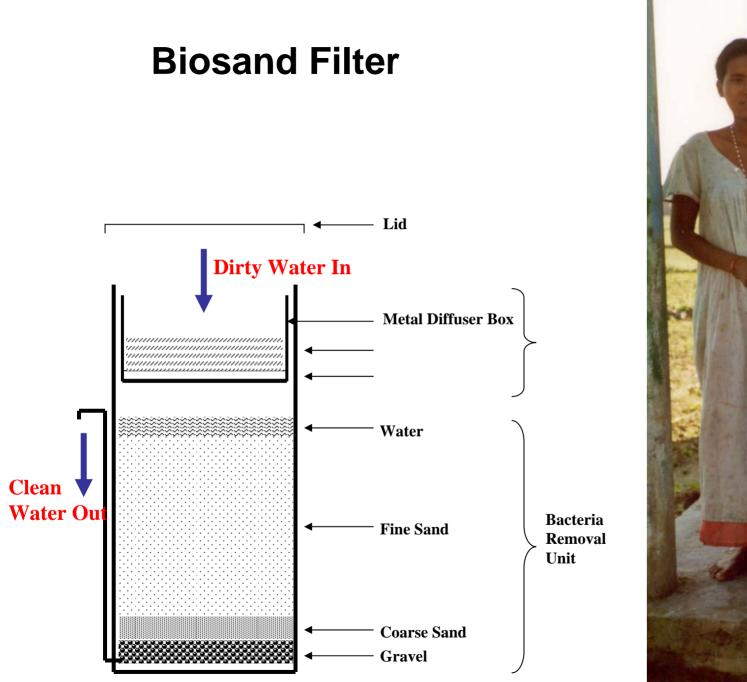
• CONS

- Requires regular cleaning once filter becomes clogged
- Flow rates are slow and may not provide sufficient water quantity
- Ceramics can break if handled improperly

## Biosand Filters










# Pros and Cons of Biosand Filters

- PROS
- About 90 99% removal of bacteria
- Can be constructed of local materials (clay, sand, concrete, plastic) by local producers
- Can create local jobs
- High flow rate compared to many other household systems
- Extremely durable


- CONS
- Requires proper maintenance
- Does not provide safe water protection in the first 1-2 weeks of use, while the biological layer develops
- Must be properly maintained by cleaning about once per month
- Does not provide safe water directly after regular cleaning

#### Cost = about \$15 - \$75 depending on size and materials

Coagulation



# Jar Testing of Coagulants – a standard approach using a flocculator is shown




#### Photo: Frederick Chagnon, 2003)

## Manual Coagulation (with Alum)



#### Applying 40 mg/l dose



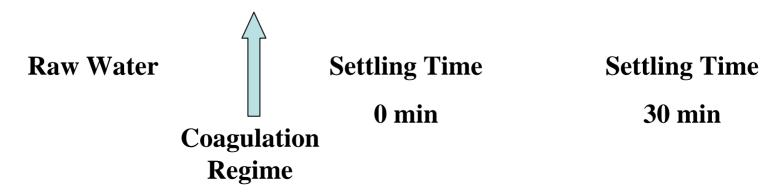
#### Water Treated through Manual Coagulation with Alum



- 30 seconds under ~ 1.5 rotations per second
- 10 minutes under .5 rotations per second
- 30 minutes under 0 rotations per second


#### Water Treated through Manual Coagulation with Alum





Membrane

Processes



### Membrane & Reverse Osmosis


•Many types of membranes exist: micro-filtration, electrodialysis, ultra-filtration, nanofiltration

•Membranes are able to reject or select passage of certain dissolved species

•Reverse Osmosis is a pressure-driven process that retains ions and passes water. Pressure exceeds the osmotic pressure of the salts against a semi-permeable membrane, forcing pure water through and leaving salts behind

•RO is commonly used in the water industry for desalination or treating brackish water

•Membranes can also remove particulates, color, trihalomethanes, and some inorganics (hardness)




# TTY QUAN (Beijing, China)

Image removed due to copyright restrictions.

#	Туре	Cost RMB	Cost US\$
1	Polypropylene	20	2
2	GAC	30	3
3	Carbon Block	30	3
4	Softener	80	8
5	R/O		
6	Volcanic Minerals		
7	GAC		

Retail Cost = RMB 2,980 (US\$300)

Combined Treatments



### **Coagulation-Disinfection Product**


#### PROS

- Combines turbidity removal with microbial disinfection
- Measurable chlorine residual
- Simple to use
- Visually impressive improvement in water clarity.
- Clinically proven
- CONS
- Comparatively expensive
- Customers use it sporadically as "medicine" and/or only for young children
- Issues with user acceptance
- Available in limited number of countries

Image removed due to copyright restrictions.

```
Cost = about $0.05/sachet or
about $80/year per family
depending on use
```

## Drinking Water Samples Dam Spring Lake Treated



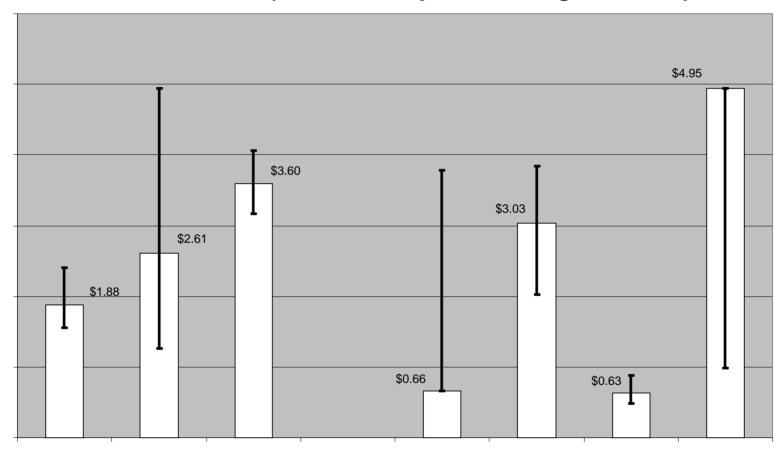
#### **Turbidity (NTU)**

1850 55 37

## Some HWTS Cost Data

# Summary of Cost Estimates

Mean annual cost per person in US\$ of source and household Interventions (error bars represent range of costs)



Source: Africa Asia LatAm

Chlorine Ceramic SODIS PUR

Clasen T (2006). Household-based water treatment for the prevention of Diarrheal diseases. PhD Thesis, London University, 291pp.

# Retail Prices of HWTS in Ghana

HWTS Systems	US\$
1. Safe Storage -Modified Clay Pot w/ 1/2 " brass tap (40L)	\$8
2. Safe Storage - plastic vessel w/tap (50 L)	\$8
3. Ceramic Pot Filter	\$12
4. Nnsupa Candle Filter	\$25
5. Biosand Filter w/ Kanchan <sup>™</sup> style plastic bucket (50 L)	\$14
6. SODIS	≈\$1/year
7. Household Chlorination	≈\$4/year
8. PUR	5¢/sachet

# Status of HWTS Implementation



## Summary Statistics on HWTS Mapping

- <u>36 respondents</u> from implementing organizations to date representing > ½ of the Network's 70+ members
- <u>52 countries</u> with HWTS projects
- <u>9 HWTS technologies</u>

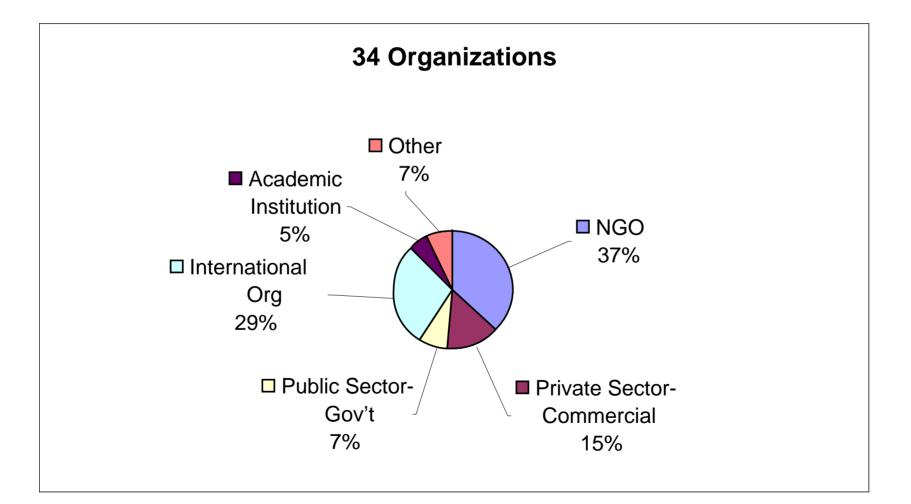
# Implementation Organization Survey

- Current Version: 1
- Length: 4 pages

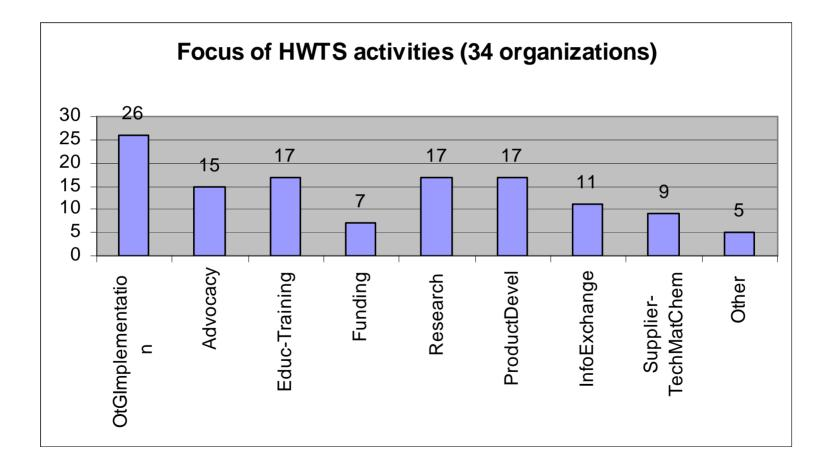
Image removed due to copyright restrictions.

- Target: HWTS Implementation Organizations
- Time Required: 30 Minutes
- http://www.who.int/household \_water/implementation/en/

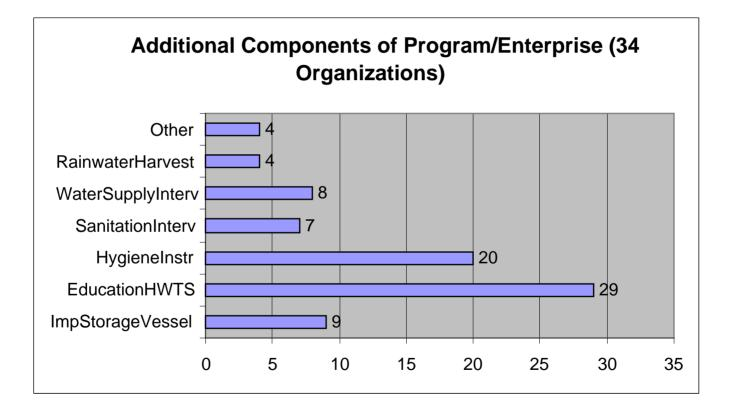
## HWTS Survey Responses -Organization Types



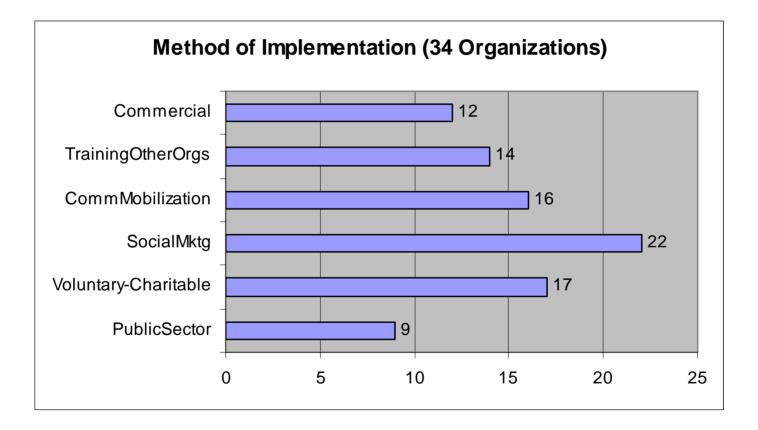
### Survey Responses – Focus of Activities



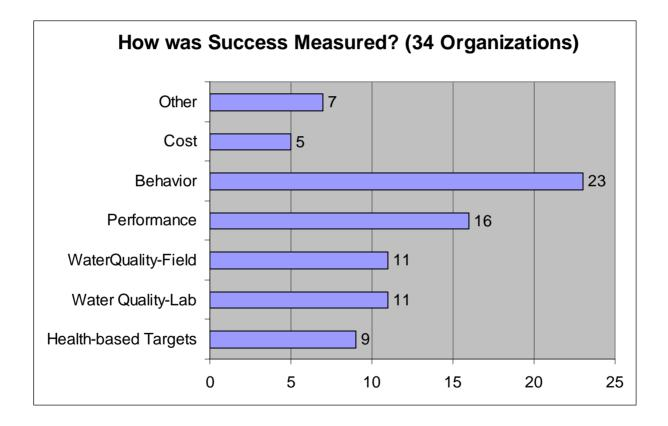
# Additional Components of Program

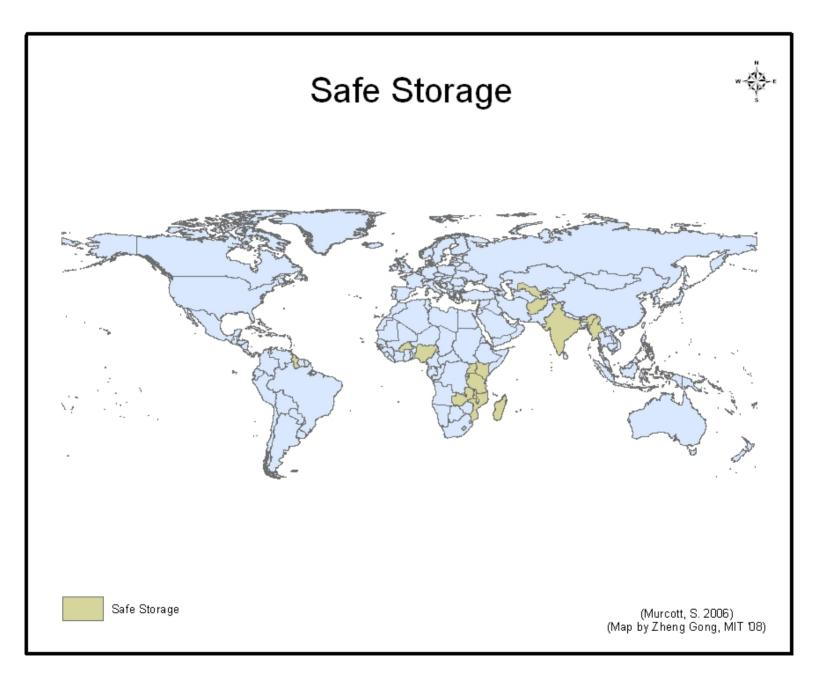


# Method of Implementation



# **Evaluation Methods?**

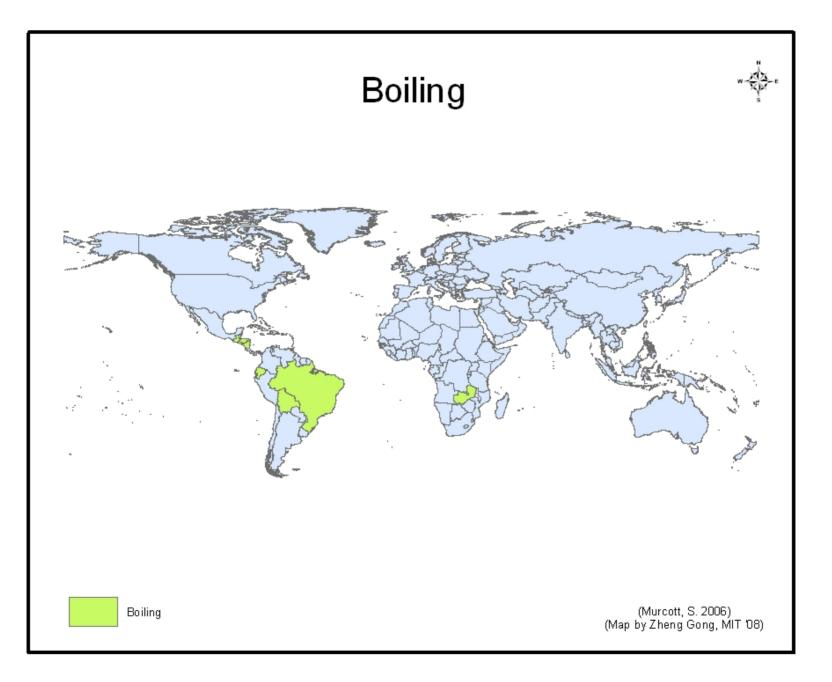




# 16 Safe Storage Countries

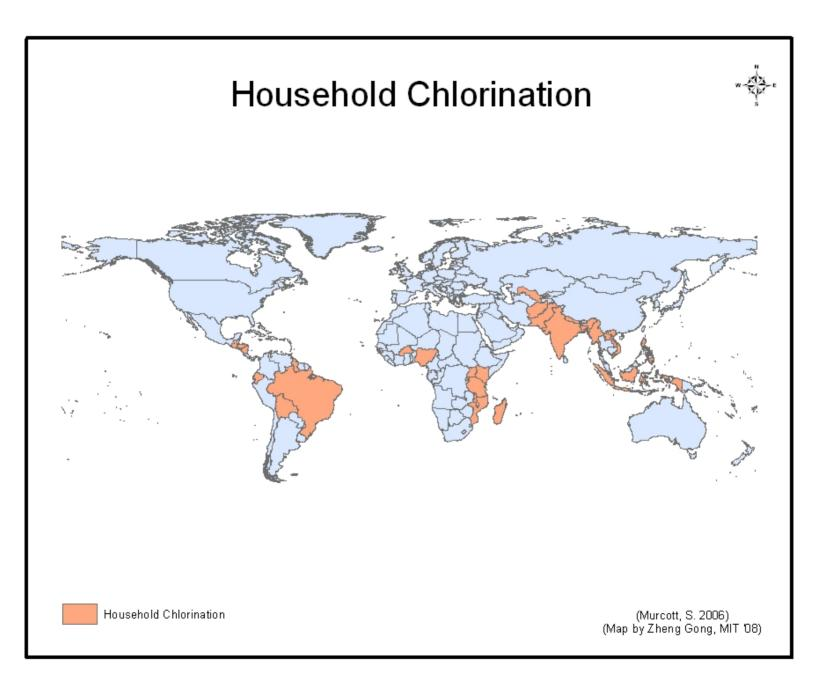
- Afghanistan
- Burkina Faso
- Guyana
- Haiti
- India
- Kenya
- Madagascar
- Malawi

- Mozambique
- Myanmar
- Nigeria
- Rwanda
- Uganda
- United Republic of Tanzania
- Uzbekistan
- Zambia



# 8 Boiling Countries

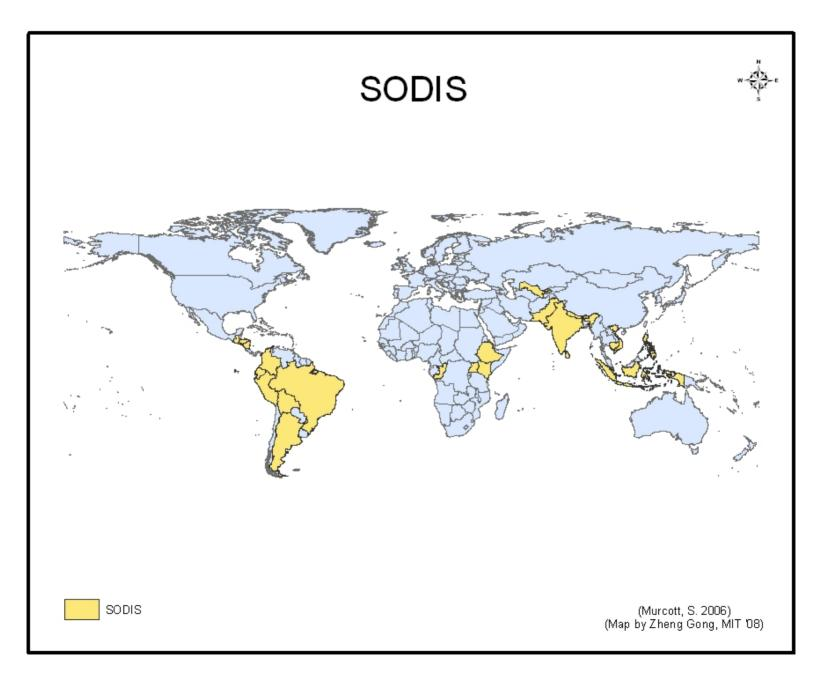
- Bolivia
- Brazil
- Ecuador
- El Salvador
- Guatemala
- Honduras
- Nicaragua
- Zambia



# 29 Household Chlorination Countries

- Afghanistan,
- Bangladesh,
- Bolivia,
- Brazil,
- Burkina Faso,
- Ecuador,
- El Salvador,
- Guatemala,
- Guyana,
- Haiti,
- Honduras,
- India,
- Indonesia,

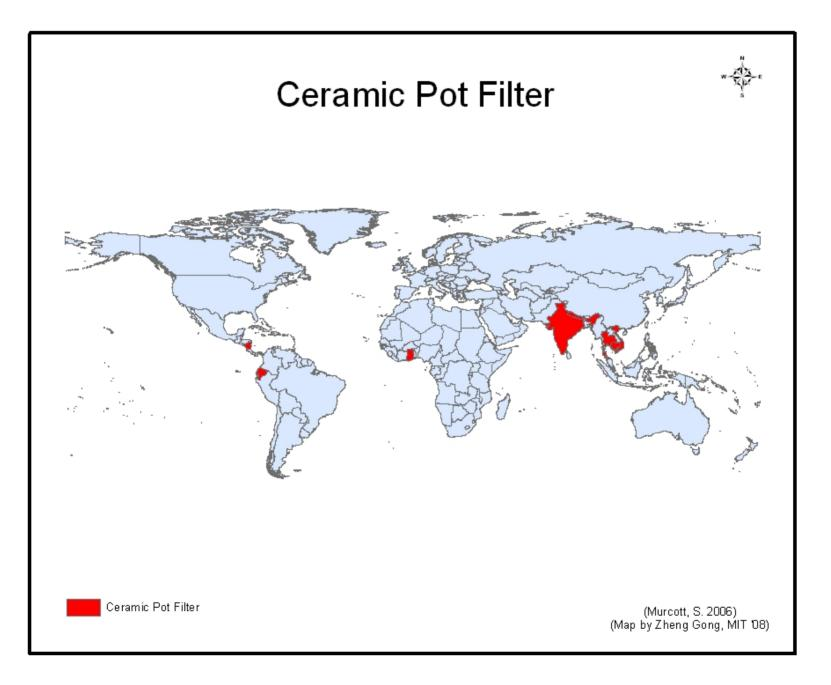
- Kenya,
- Lao
- Madagascar,
- Malawi,
- Mozambique,
- Myanmar,
- Népal,
- Nigeria,
- Pakistan,
- Philippines,
- Rwanda,
- Tanzania,
- Uganda,
- Užbekistan,
- Vietnam



# 34 SODIS Countries

- Argentina
- Bhutan
- Bolivia
- Brazil
- Burkina Faso
- Cambodia
- Cameroon
- China
- Colombia
- <u>Congo</u>
- Ecuador
- El Salvador
- Ethiopia
- Guatemala
- Haiti
- Honduras
- India

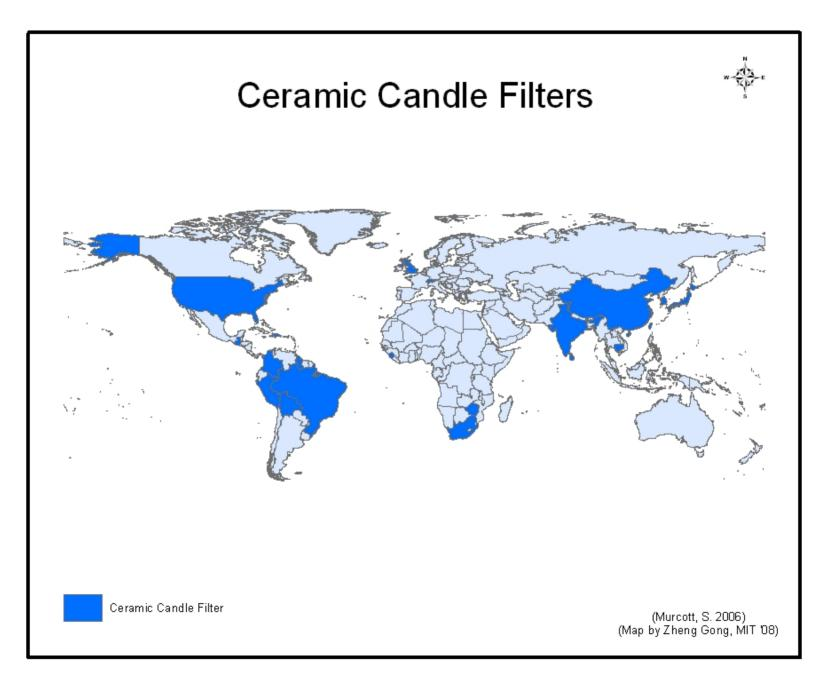
- Indonesia
- Kenya
- Kingshasa
- Madagascar
- Nepal
- Nicaragua
- Pakistan
- Peru
- Philippines
- Senegal
- South Africa
- Sri Lanka
- Thailand
- Togo
- Uganda
- Užbekistan
- Viet Nam



# 8 Ceramic Pot Countries

- Cambodia
- Ecuador
- Ghana
- India
- Nepal
- Nicaragua
- Thailand
- Vietnam

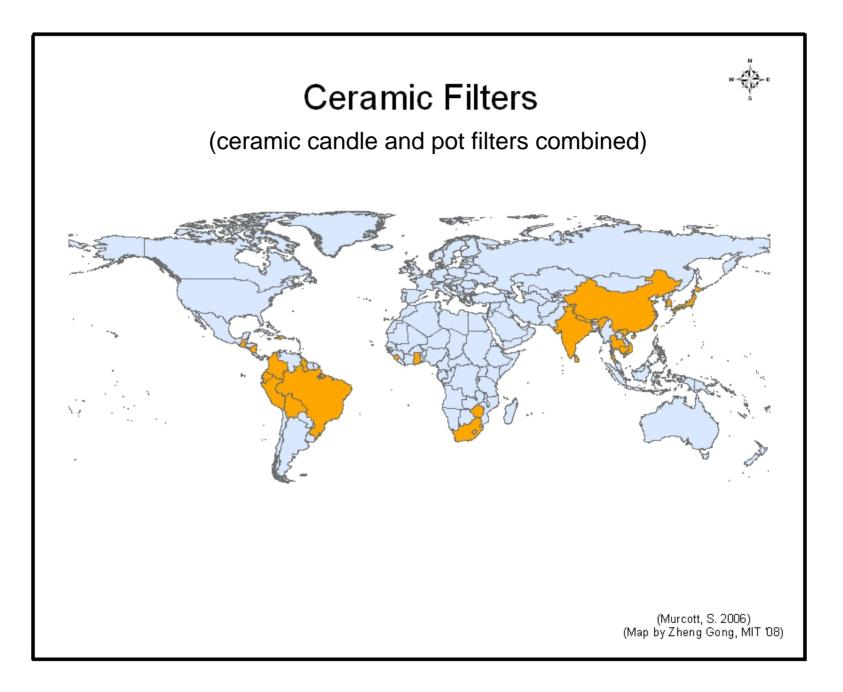




# 20 Ceramic Candle Filter Countries

- Bolivia
- Brazil
- Cambodia
- China
- Colombia
- Dominican Republic
- Guatemala
- Guyana
- Haiti
- India

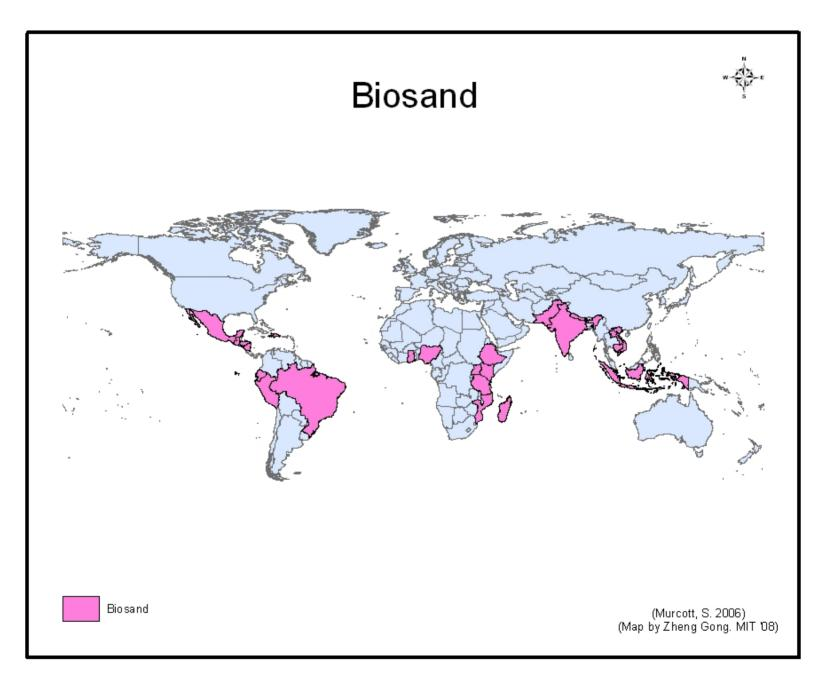
- Japan
- Korea
- Peru
- Sierra Leone
- South Africa
- Sri Lanka
- Switzerland
- United Kingdom
- United States
- Zimbabwe



# 23 Ceramic Filter Countries – All Types

- Bolivia
- Brazil
- Cambodia
- China
- Colombia
- Dominican Republic
- Ecuador
- Ghana
- Guatemala
- Guyana
- Haiti
- India

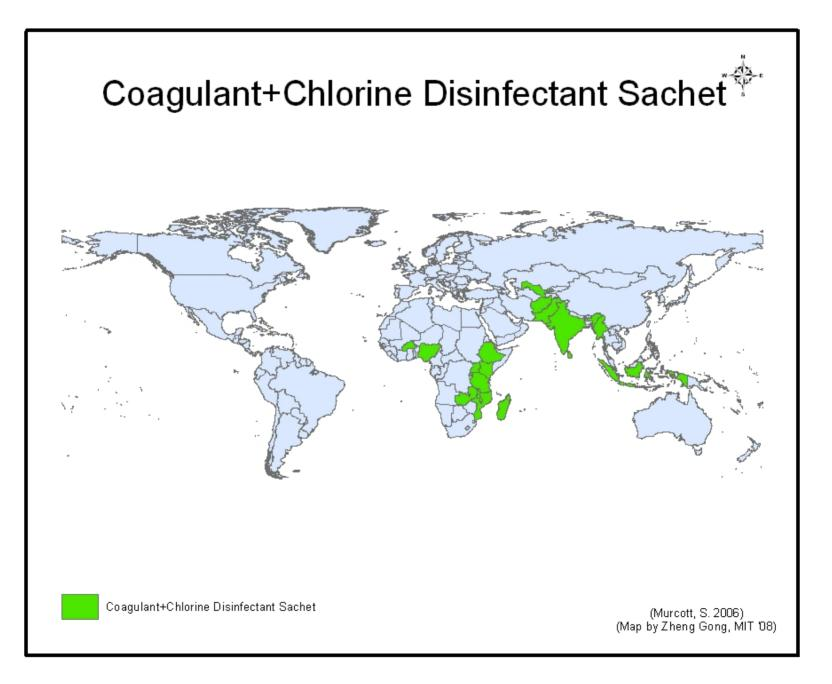
- Japan
- Korea
- Nepal
- Nicaragua
- Peru
- Sierra Leone
- South Africa
- Sri Lanka
- Thailand,
- Vietnam
- Zimbabwe



# 25 Biosand Filter Countries

- Brazil,
- Cambodia,
- Dominican Republic
- Ecuador,
- El Salvador,
- Ethiopia,
- Ghana,
- Guatemala,
- Haiti,
- Honduras,
- India,
- Indonesia

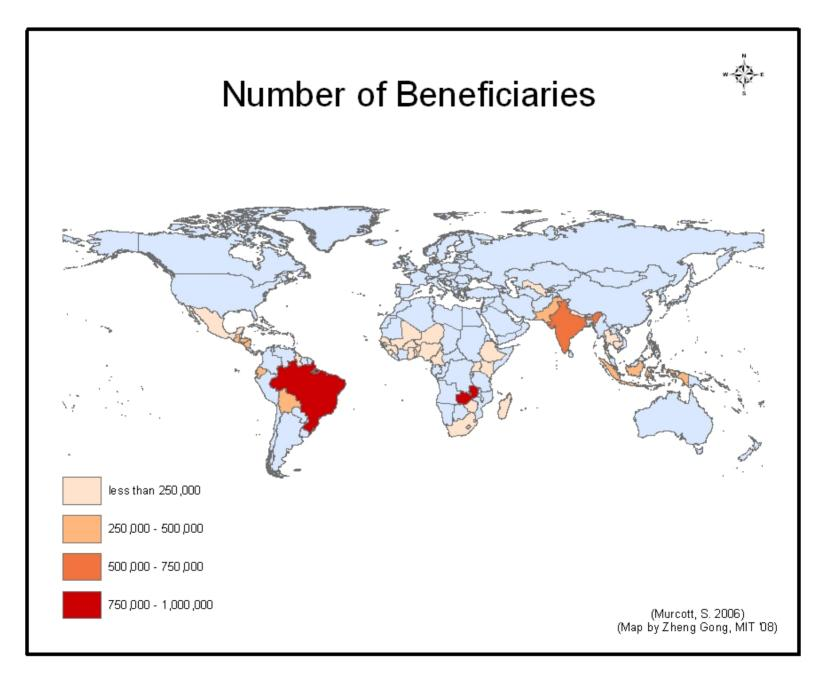
- Kenya,
- Lao PDR,
- Madagascar,
- Mexico,
- Mozambique,
- Nepal,
- Nicaragua,
- Nigeria,
- Pakistan,
- Peru,
- Tanzania,
- Uganda,
- Vietnam

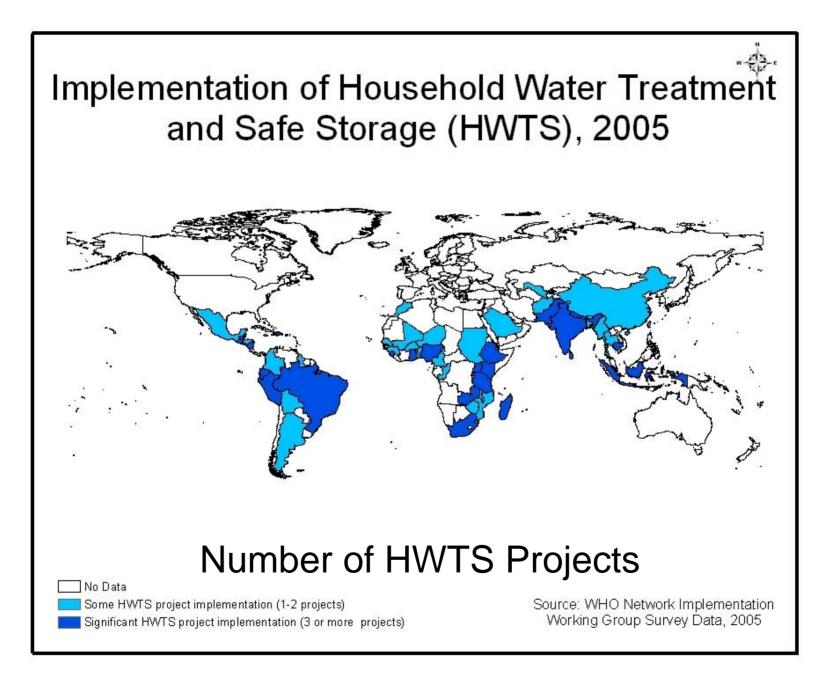


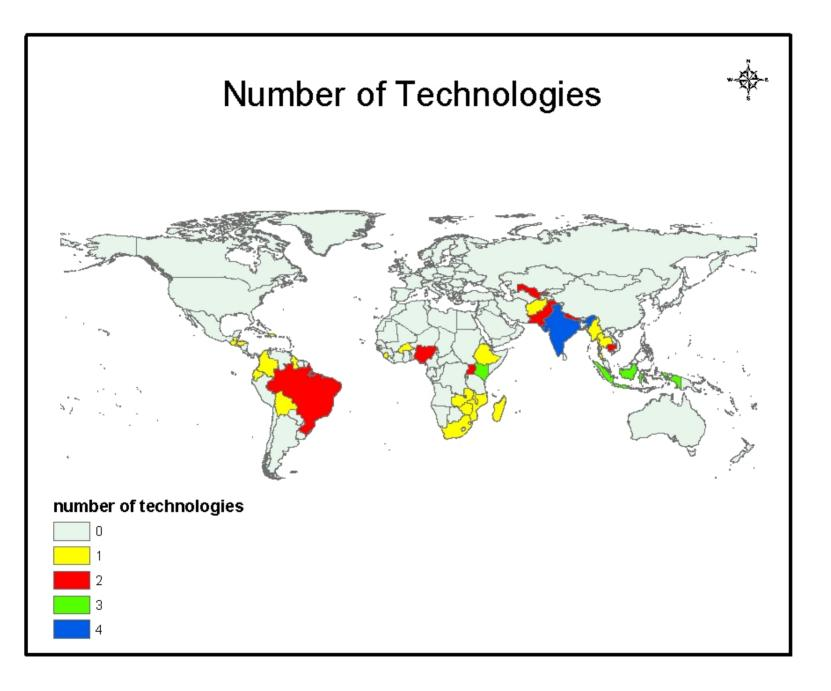
## 19 Coagulation + Chlorine Disinfection Sachet Countries

- Afghanistan
- Burkina Faso
- Ethiopia
- Haiti
- India
- Indonesia
- Kenya
- Madagascar
- Malawi
- Mozambique

- Myanmar
- Nigeria
- Pakistan
- Rwanda
- Sri Lanka
- Uganda
- United Republic of Tanzania
- Uzbekistan
- Zambia







#### EXCERPT Daily and Long-Term Behavioral and "Sustained Use" Targets in Implementing, Scaling up, Monitoring and Evaluating Household Water Treatment

#### and Safe Storage Technologies







Susan Murcott Massachusetts Institute of Technology Civil and Environmental Engineering Department Quito Ecuador October 5, 2005

### Definitions – Targets or "Metaindicators" of Household Drinking Water Treatment and Safe Storage (HWTS) Behavior

- Daily Behavioral HWTS Targets: Short-term, day-to-day behaviors related to household drinking water treatment and safe storage activities. These targets/indicators are focused on <u>"behavior in the present."</u>
- Long-Term Behavioral HWTS Targets = "Extent of Coverage/Use/Sustained Use" = Long-term behaviors (month/months, year/years) related to household drinking water treatment and safe storage activities. These targets/indicators are focused on "behavior over time."

### **Monitoring Daily Behavioral Targets**

Based on discussions at a lunch meeting at WHO Network Bangkok Conference (Maria Elena Figueroa, June 2005)

# **Consistent Water Treatment**

Definition	Measurement	Data Source
<ul> <li>(i) Household has treated water for drinking every day. Treatment may or may not occur every day. Frequency of treatment will depend on type of technology used and number of household members</li> <li>(ii) All members in the household drink this treated water.</li> </ul>	<ul> <li>From total households in the implementation area get all 3 measurements if time and resources allow:</li> <li>(i) Number of households that report having treated water for drinking in the house.</li> <li>(ii) Number of households that show treated water in the house.</li> <li>(iii) Number of households with a negative test for E.Coli in their treated water, OR positive test for chlorine residual among those using household chlorination</li> </ul>	Household-based data; preferably population- based survey. Data will include: (i) self-reported information; (ii) direct observation at end of survey (iii) tests for water safety

# Safe Storage

	•	
Definition	Measurement	Data Source
<ul> <li>4 scenarios are:</li> <li>(i) Household stores water in a narrow-mouth container. It is covered with a hard cap or lid, not a cloth (cloth can get into water re- contaminating it) w/tap.</li> <li>(ii) Household has a wide- mouth container that has a hard cover with a tap.</li> <li>(iii) Household uses a jerry can with tap and tap is of hard material</li> <li>(iv) Household stores water in SODIS bottle or covered water filter that has a tap</li> </ul>	From total households in study area: Number of households that have any of the 4 possible scenarios of safe water storage	Household-based data; preferably population- based survey. Data will include: (i) self-reported information; (ii) direct observation at end of survey

Proper Mana	gement	(servi	ng	water)
Definition	Measuremen	t	Dat	a Source

(i) Ideal scenario:

Water is served directly from the container without the use of a ladle or cup that is introduced into the water;

(ii) Less ideal scenario:

Water is served using a dedicated ladle or a cup with a handle that is stored in a fixed place out of reach of children and covered from dust and hands. From total households in study area:

 (i) Number of households that serve water directly from the container without using any device to draw water from the container;

(ii) Number of households that serve water using a ladle or a cup with a handle without touching the water, AND ladle or cup is stored in a fixed place out of reach of children and covered from dust and hands. Household-based data; preferably populationbased survey. Data will include: direct observation at end of survey

# **Cognitive Behavioral Variables**

Variable	Documentation ?
<ol> <li>Knows that:</li> <li>(i) water source is not safe for drinking;</li> <li>(ii) safe water prevents diarrhea;</li> </ol>	Most documentation shows mixed results in predicting water treatment behavior
2. Agrees that water needs to be treated to make it safe for drinking,	Most documentation also shows mixed results
<b>3. Agrees</b> that the technology is effective in making water safe for drinking,	Needs to be measured in population-based survey
<b>4. Agrees</b> that chlorine-based or chemical additive treatment products are safe	Needs further documentation
<b>5. Agrees</b> that one can make the time to treat water at home,	Needs to be measured in population-based survey to assess its role on behavior
<b>6. Agrees</b> that water treatment is among the priorities in the home,	Needs to be measured in population-based survey
7. Thinks others in the community treat their water consistently.	Needs further documentation

# Emotional –Behavioral Variables

Variable	Documentation?
Has confidence in treating water	Needs further documentation in population-based surveys
Likes the taste of treated water	Needs further documentation in population-based surveys
Feels good (sense of satisfaction) by providing treated water for all members in the household,	Not yet documented

### Social Interaction – Behavioral Variables

Variable	Documentation
Others have recommended to treat water at home	Some intervention studies have started to use this variable but it needs to be further documented to understand its role in predicting behavior
Advocates water treatment to others in the community,	Not yet documented

Monitoring Long-term Behavioral Targets "Extent of Coverage" "Impact" "Use/Sustained Use"

#### Acceptance Level (Example from KWAHO, 2004)

		, /
Item	Value	Percent
Total target households	20,000	
Number households reached/trained (out of total target households)	9,000/20,000	45%
Regular users (out of household reached/trained)	8.000/9,000	88%
Irregular users (our of households reached/trained)	110/9,000	3%
Non-users (out of households reached/trained)	780/9,000	9%
Overall acceptance level	8,000/20,000	40%
Acceptance level (out of number of households reached/trained)	8,000/9,000	89%

#### **Market Penetration**

Market penetration (for one-time purchase HWTS units)

= total number of units of product sold total population of the given country

- Market penetration (for recurrent purchase HWTS products)
  - = <u>(total # units sold) / (total # units for 1 year's safe water)</u> total population in the given country
- Example: Assume 1.8 M bottle of chlorine are sold in Zambia in 1 year.
   It takes 12 bottles per year to provide safe water for one household
   (based on volume of bottle, concentration, etc).
   Population of Zambia = 10 M, therefore:

Market penetration = 
$$\frac{1.8 \text{ M} / 12}{10 \text{ M}} = 0.015$$

(From email exchanges – Susan Murcott and Rob Quick)

## Adoption and Sustained Use

- Rate of Adoption (ROA)
   = <u># people using HWTS system after 1 month</u> # people originally receiving HTWS
- Rate of Sustained Use (ROSU)
   = <u># people using HWTS system after 1 year</u>
   # people originally receiving HWTS system
- What is the ROA of your organization's intervention?
- What is the ROSU of your organization's intervention?

(From Implementation Organization "Long Survey" applied in Kenya by Baffrey, R. and Murcott, S. June, 2005)