

Introduction to the Introduction to Nuclear Materials

22.14 – Intro to Nuclear Materials February 3, 2014

22.14 – Intro to Nuclear Materials

Materials in Nuclear Systems

- Course Goals
- Intro to Nuclear Materials Degradation
- LWR Specifics
- Fast Reactor Specifics
- Fusion Reactor Specifics
- Waste Canister Specifics
- Material Degradation and Failure

Course Goals

 Obtain a basic knowledge of key degradation phenomena and material limitations in nuclear energy technologies

• Obtain a basic knowledge of mechanical properties; stress-strain relationship, plasticity, slip, fracture

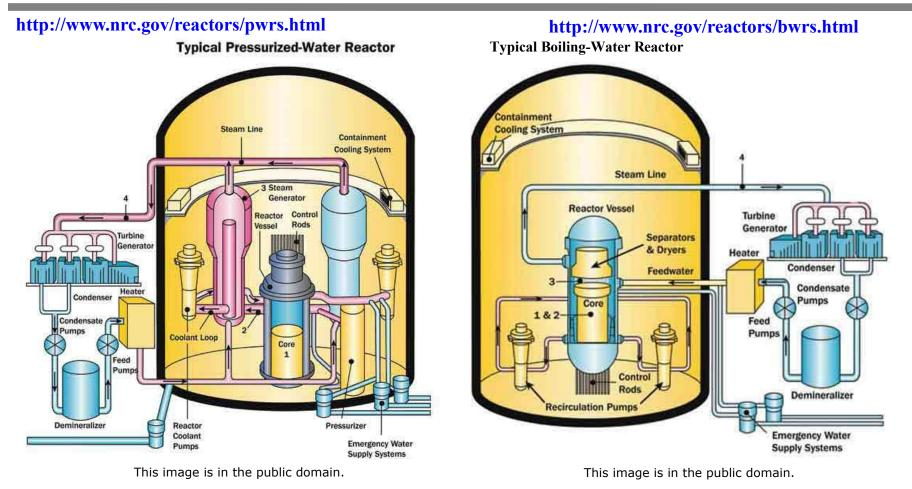
Course Goals

• Understand and quantify radiation damage; energy transfer, displacement cross-sections, displacement rate

• Understand radiation effect mechanisms; radiation induced segregation, swelling, hardening, embrittlement

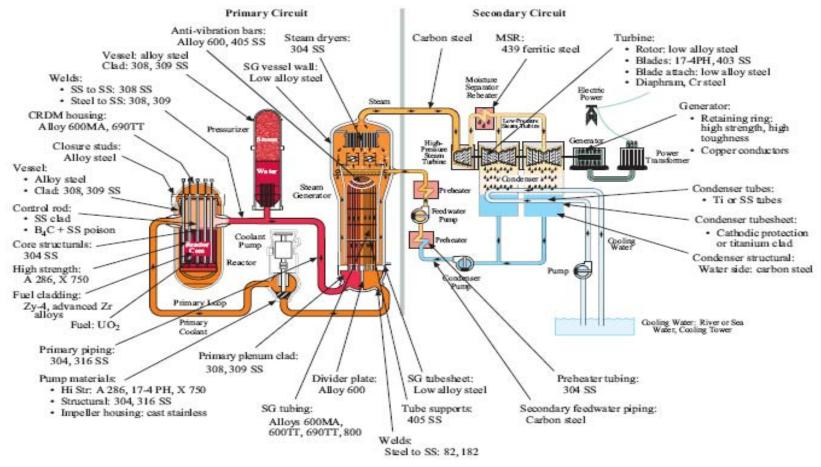
Know Your Systems – LWRs

Revisit: Mar. 17 (System Recap)



22.14 - Intro to Nuclear Materials

PWR Material Map

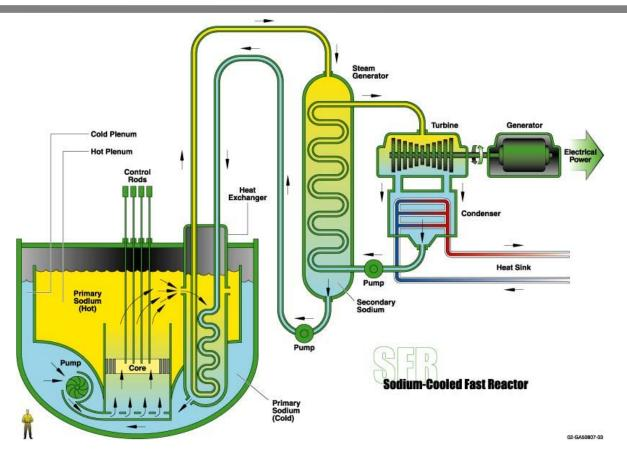


© source unknown. All rights reserved. This content is excluded from our Creative Commons license. For more information, see http://ocw.mit.edu/help/faq-fair-use/.

22.14 - Intro to Nuclear Materials

Know Your Systems – Fast Reactors

Revisit: Mar. 17 (System Recap)

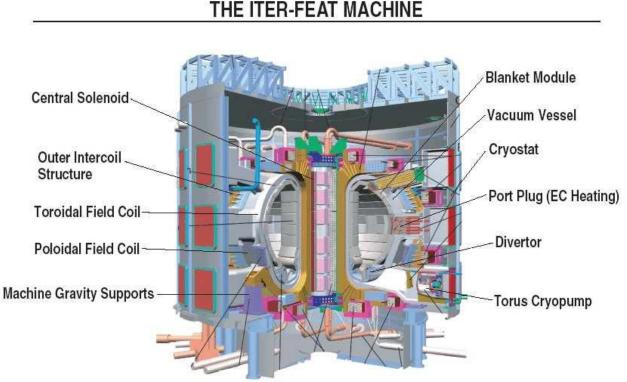


© source unknown. All rights reserved. This content is excluded from our Creative Commons license. For more information, see http://ocw.mit.edu/help/faq-fair-use/.

22.14 – Intro to Nuclear Materials

Know Your Systems – Tokamak (Fusion), ITER

Revisit: Mar. 17 (System Recap)



Schematic diagram of the ITER fusion reactor. © ITER Organization. All rights reserved. This content is excluded from our Creative Commons license. For more information, see http://ocw.mit.edu/help/faq-fair-use/.

http://www.odec.ca/projects/2007/ewar7j2/Nuclear%20Power%20%28Fusion%29.htm

22.14 - Intro to Nuclear Materials

Know Your Systems – Tokamak (Fusion), MIT Alcator

Revisit: Mar. 17 (System Recap)


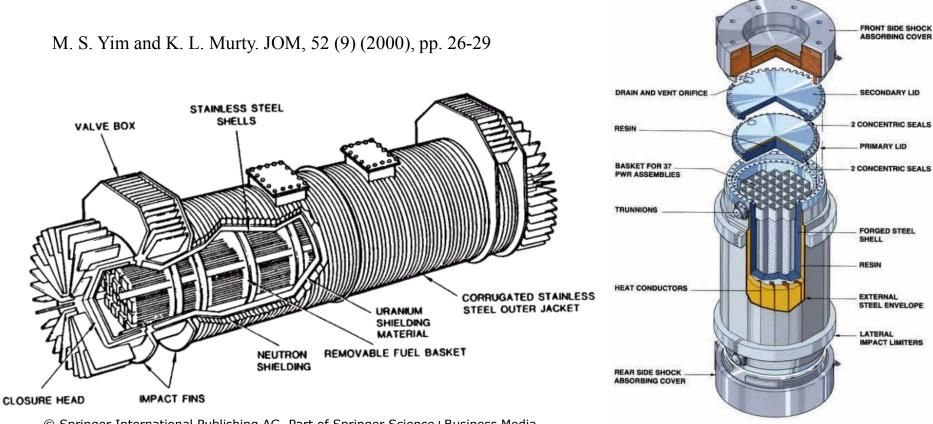


Image courtesy of Mike Garrett on Wikimedia. License: CC BY 3.0. This content is excluded from our Creative Commons license. For more information, see http://ocw.mit.edu/help/faq-fair-use/.

22.14 - Intro to Nuclear Materials

Know Your Systems – Waste Canister

Revisit: Mar. 17 (System Recap)

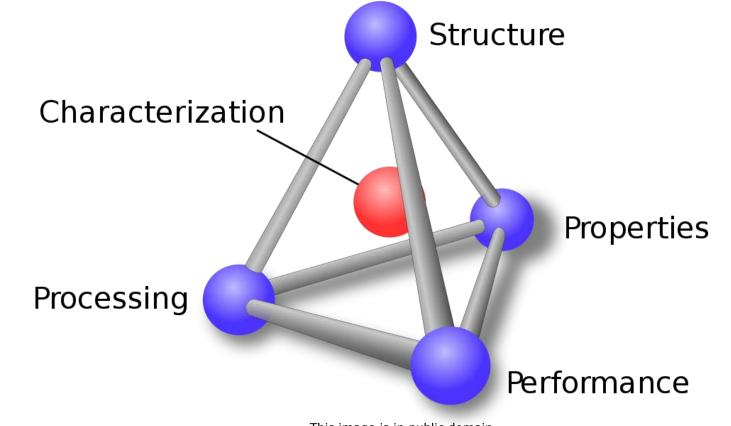


© Springer International Publishing AG, Part of Springer Science+Business Media. All rights reserved. This content is excluded from our Creative Commons license. For more information, see http://ocw.mit.edu/help/faq-fair-use/.

Courtesy of 2015 World Nuclear Association. Used with permission.

22.14 - Intro to Nuclear Materials

Overall Materials Science Philosophy




This image is in public domain.

Source: Wikimedia Commons, Materials Science Tetrahedron

22.14 – Intro to Nuclear Materials

Background: Grains




Fe-12Cr-2Si ferritic alloy grains, 50x, etched with Kalling's reagent

Revisit: Feb. 10 (Crystal Structures)

- Most metals are granular in nature
- Grains are single crystals
- Grain boundaries separate them

Background: Phases



© Ling Zang. All rights reserved. This content is excluded from our Creative Commons license. For more information, see http://ocw.mit.edu/help/faq-fair-use/.

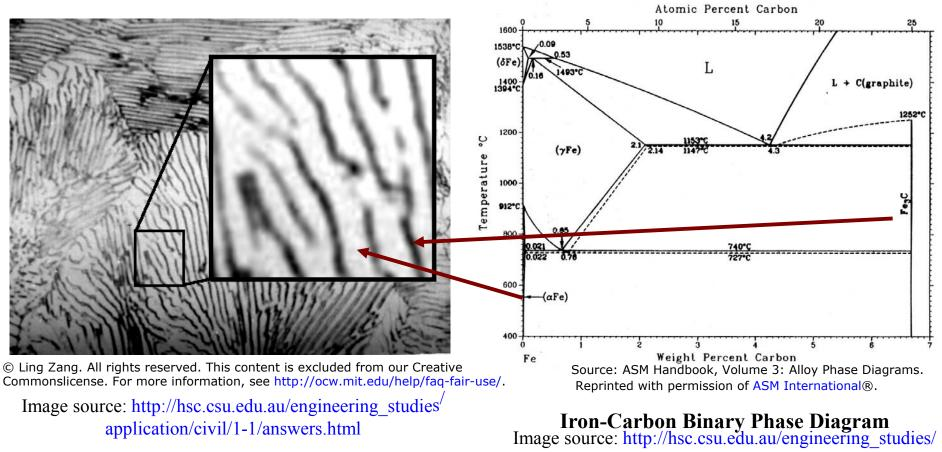
Pearlite, or ferrite/cementite, phases in carbon steel

Image source: http://hsc.csu.edu.au/engineering_studies/ application/civil/1-1/answers.html **Revisit: Feb. 10 (Crystal Structures)**

- When elements mix, different **phases** form
- Phase: A coherent composition & microstructure
- Includes alloys, intermetallic
 compounds...
- Example: Steel (pearlite)

Background: Phase Diagrams

Revisit: Feb. 12 (Phase Diagrams)

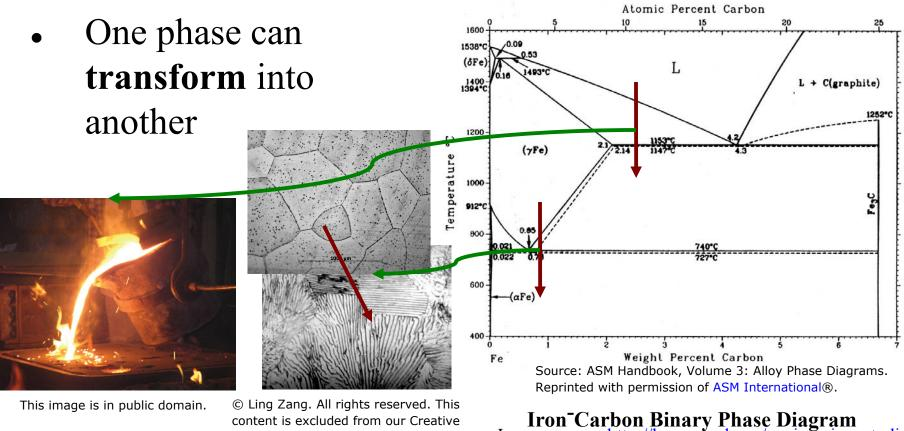


application/civil/1-1/answers.html

22.14 - Intro to Nuclear Materials

Background: Phase Transitions

Revisit: Feb. 12 (Phase Transitions)



content is excluded from our Creative Commons license. For more information, I see http://ocw.mit.edu/help/faq-fair-use/.

Iron⁻Carbon Binary Phase Diagram Image source: http://hsc.csu.edu.au/engineering_studies/ application/civil/1-1/answers.html

22.14 - Intro to Nuclear Materials


Steel Heat Treatment and Microstructure

Revisit: Feb. 12 (Phase Transitions) Also see 22.71J (Physical Metallurgy)




Normalized Ductile fracture, tough, not very hard

Larger grains, no/few cracks or major defects



Quenched Very hard, NOT tough, brittle fracture

Small grains, can form microcracks



Tempered

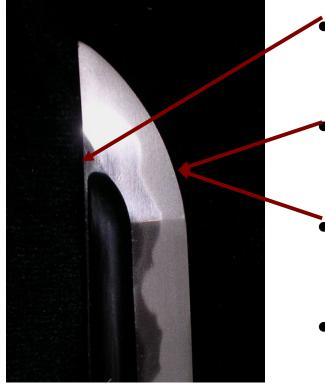
Best of both, fairly hard, fairly tough, strong

Medium grains, partially relaxed internal stresses

© source unknown. All rights reserved. This content is excluded from our Creative Commons license. For more information, see http://ocw.mit.edu/help/faq-fair-use/.

Heat Treatment

Revisit: Feb. 12 (Phase Transitions) Also see 22.71J (Physical Metallurgy)



© source unknown. All rights reserved. This content is excluded from our Creative Commons license. For more information, see http://ocw.mit.edu/help/faq-fair-use/.

Japanese sword tip, with heat treatment line

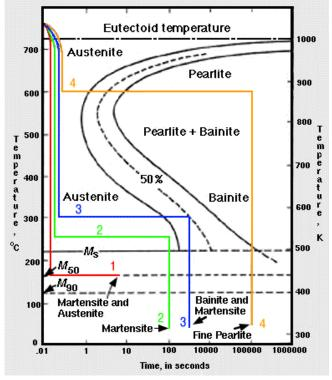
Source: http://fudoshinken.com/?page_id=50

- Annealing: High heat to relax the microstructure
 - **Quenching**: Rapid cooldown to freeze microstructure
- **Tempering**: Low, slow heat for balance of properties
- Proper heat treatment is *essential* to correct material properties
- Incorrect treatment can be *disastrous*

22.14 - Intro to Nuclear Materials

Predicting Change: TTT

Revisit: Feb. 12 (Phase Transitions) Also see 22.71J (Physical Metallurgy)



Courtesy of Ronald D. Kriz. Used with permission.

Source:

www.sv.vt.edu/classes/MSE2094_NoteBook/96ClassProj/examples/kimttt.html

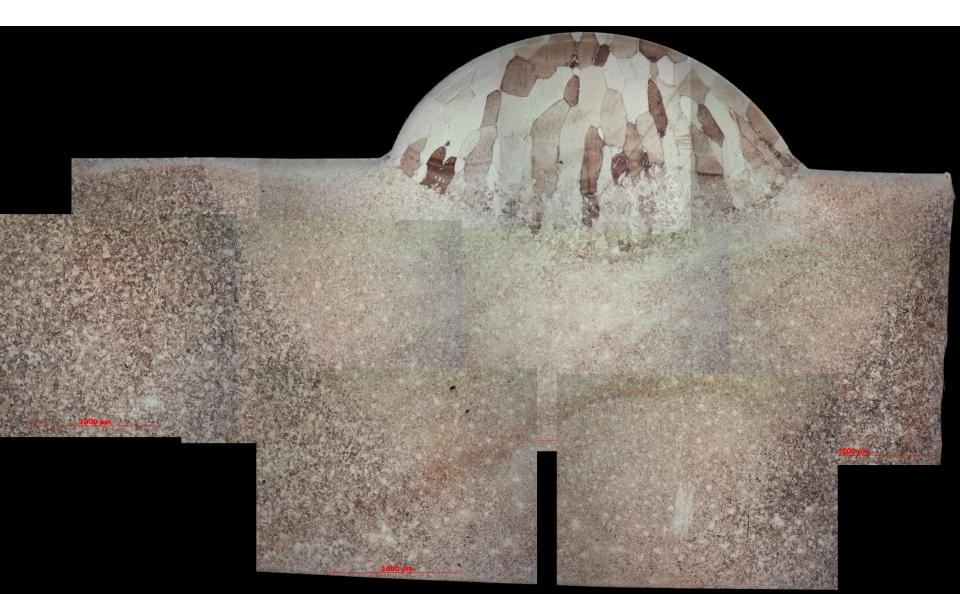
- Time Temperature Transformation diagram
- Predict

 microstructure,
 properties vs. time at
 temperature
 (kinetics)
 - Choose your heat treatment & effects

Lecture 1, Page 18

22.14 - Intro to Nuclear Materials

Welding and the HAZ



HAZ Cracking in a BWR

Fig. 1-1, 1-3 (a) and (b) in Ford, F. Peter. "Environmentally-Assisted Degradation of Structural Materials in Water Cooled Nuclear Reactors." *Advanced Nuclear Technology International Europe AB*, October 2006 removed due to copyright restrictions.

P. Ford. "Environmentally-Assisted Degradation of Structural Materials in Water Cooled Nuclear Reactors." ANT International, 2006.

22.14 – Intro to Nuclear Materials

The Davis-Besse Incident

Fig. 1-1, 1-3 (a) and (b) in Ford, F. Peter. "Environmentally-Assisted Degradation of Structural Materials in Water Cooled Nuclear Reactors." *Advanced Nuclear Technology International Europe AB*, October 2006 removed due to copyright restrictions.

P. Ford. "Environmentally-Assisted Degradation of Structural Materials in Water Cooled Nuclear Reactors." ANT International, 2006.

22.14 – Intro to Nuclear Materials

Young's Modulus (E)

Revisit: Feb. 26 (Mechanical Properties)

Measures elastic deformation vs. stress

Source: Wikimedia Commons

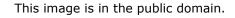
 $\sigma = F/A$ 0.2% Image courtesy of BenBritton on Wikimedia. License: CC-BY-SA. This content is excluded from our Creative Commons license. For more information, see http://ocw.mit.edu/help/faq-fair-use/.

22.14 - Intro to Nuclear Materials

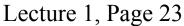
Grain Size vs. Strength

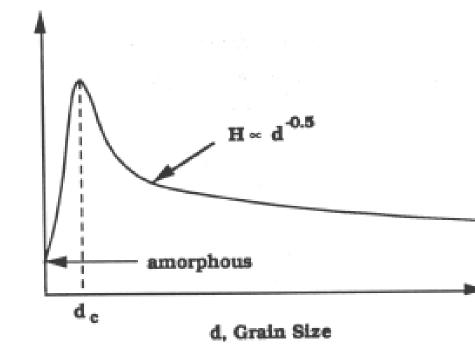
Revisit: Feb. 26 (Mechanical Properties)

- Microstructure changes many properties
- Smaller grain size leads to higher strength
- Called the Hall-Petch effect



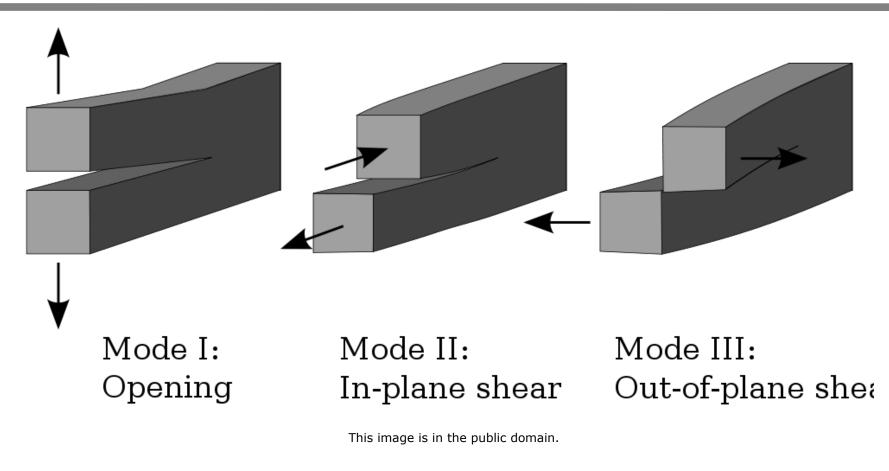
Hall-Petch effect of grain size vs. strength





Fracture Toughness

Revisit: Feb. 26 (Mechanical Properties)



Source: Wikimedia Commons

22.14 – Intro to Nuclear Materials

Fracture Toughness (K_{Ic})

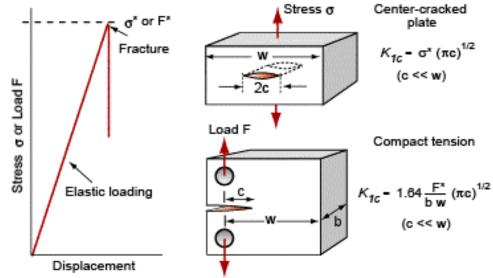
Revisit: Feb. 26 (Mechanical Properties)

$$K_{Ic} = Y_1 \sigma^* \sqrt{\pi c} \text{ or } K_{Ic} = Y_2 \frac{F^*}{bw} \sqrt{\pi c}$$

Resistance to crack propagation

- -Y₁, Y₂ are geometric factors near 1
- $-\sigma^*$, F^{*} are critical stress and force, respectively

Source: inventor.grantadesign.com



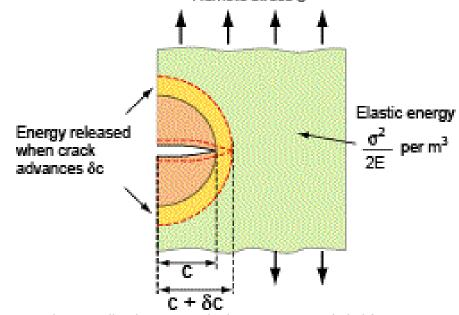
© source unknown. All rights reserved. This content is excluded from our Creative Commons license. For more information, see http://ocw.mit.edu/help/faq-fair-use/.

Toughness (G_c)

Revisit: Feb. 26 (Mechanical Properties)

Measures the energy it takes to separate a material Remote stress σ

$$K_{Ic} = \sqrt{EG_c}$$



Source: inventor.grantadesign.com

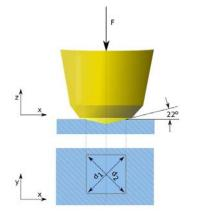
© source unknown. All rights reserved. This content is excluded from our Creative Commons license. For more information, see http://ocw.mit.edu/help/faq-fair-use/.

Hardness

Revisit: Feb. 26 (Mechanical Properties)

Measures the resistance to plastic deformation

– NOT toughness!!! NOT strength!!! Measured with small indentations



Images courtesy of User A1 on Wikimedia. License: CC-BY-SA. This content is excluded from our Creative Commons license. For more information, see http://ocw.mit.edu/help/faq-fair-use/.



Image courtesy of R. Tanaka on Wikimedia. License: CC-BY-SA. This content is excluded from our Creative Commons license. For more information, see http://ocw.mit.edu/help/faq-fair-use/.


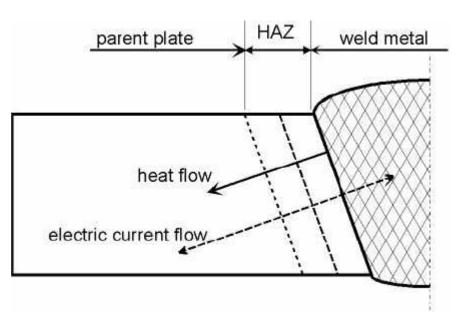


Image courtesy of Dennis M. Clarke on Wikimedia. License: CC-BY-SA. This content is excluded from our Creative Commons license. For more information, see http://ocw.mit.edu/help/faq-fair-use/.

Source: Wikimedia Commons: Vickers hardness test schematic, indenter, and indentation on steel

22.14 - Intro to Nuclear Materials

Welding and the HAZ



Courtesy of Stan T. Mandziej. Used with permission.

- HAZ: Heat Affected Zone
- Gets heat treated by virtue of proximity to weld
- Much cracking happens here!

Source: http://www.china-weldnet.com/English/information/II-1553-05.htm


Processing Methods

Images removed due to copyright restrictions.

Source: http://sifco100.com/when-only-a-hammer-will-do/

22.14 – Intro to Nuclear Materials

Casting

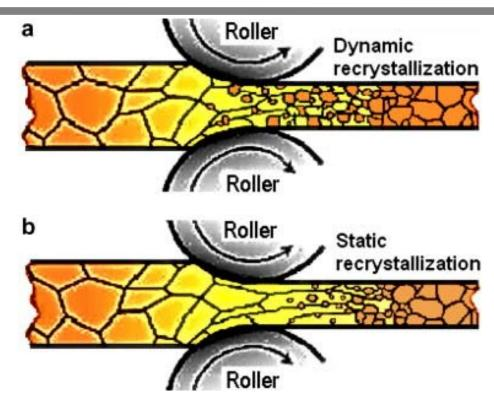


This image is in the public domain. Source: Wikimedia Commons

- Cooling molten metal from a melt
- Huge grains,
 dendrites from
 cooling
- <u>Left</u>: A meteorite, the ultimate cast microstructure

22.14 – Intro to Nuclear Materials

Rolling



Courtesy of Elsevier, Inc., http://www.sciencedirect.com. Used with permission. Source: Zheng, C et al. "Microstructure Prediction of the Austenite Recrystallization during Multi-pass Steel Strip Hot Rolling: A Cellular Automaton Modeling." *Computational Materials Science* 44 (2008): 507-14.

Source: C. Zheng et al. Comp. Mat. Sci. 44(2):507 (2008).

- Directionalized force
 - Can elongate grains,
 induce
 recrystallization
 (reformation of grains)
- Can be done hot or cold

22.14 - Intro to Nuclear Materials

Forging

Image of forging removed due to copyright restrictions.

- Breaking up the microstructure with mechanical force
- Usually done hot
- Reduces grain size
- Directionally works steel

Source: themidnightcarver.blogspot.com/2011/01/forged.html

22.14 – Intro to Nuclear Materials

Forging

Images removed due to copyright restrictions.

Source: http://sifco100.com/when-only-a-hammer-will-do/

22.14 – Intro to Nuclear Materials

How Do Things Fail?

Revisit: Mar. 3 (Failure)

- 1. Overload
- 2. Creep Rupture
- 3. Fatigue

Everyone

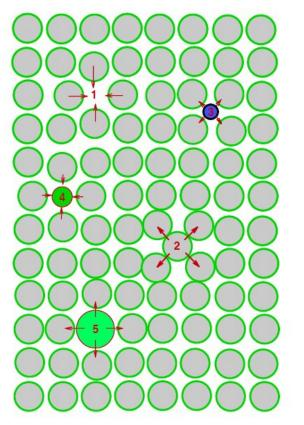
- 4. Brittle Fracture
- 5. Wastage
- 6. Environmentally Enhanced
 - General Corrosion
 - Stress Corrosion Cracking
 - Hydrogen Embrittlement
 - Corrosion Fatigue
 - Intergranular Attack
 - Erosion/Corrosion
 - Creep/Fatigue Interaction
 - Liquid Metal Embrittlement
 - Pitting
 - Fretting
 - Dezincification

7. Radiation Damage

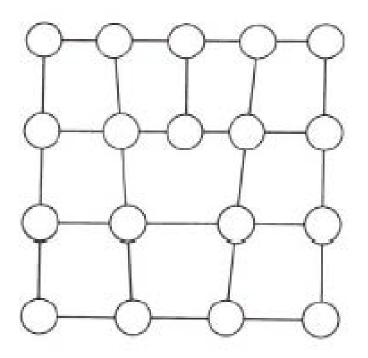
-Swelling

- Just us...
- -Void nucleation -Helium embrittlement
- -Radiation induced segragation
- Irradiation creen
- -Irradiation creep
- -Loss of ductility
- -Defect accumulation
- -Fracture toughness reduction
- -Activation
- -Phase dissolution

Creep: Background 0-D and 1-D Defects



Revisit: Feb. 24 (Defects, Dislocations)



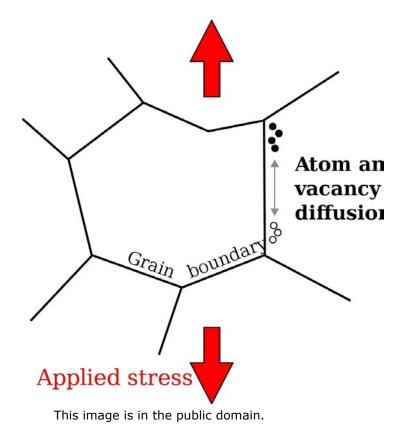
Edge Dislocation

Courtesy of Leonid V. Zhigilei. Used with permission.

Source: www.people.virginia.edu/~lz2n/ mse201/mse201-defects.pdf

22.14 - Intro to Nuclear Materials

Creep



Source: Wikimedia Commons

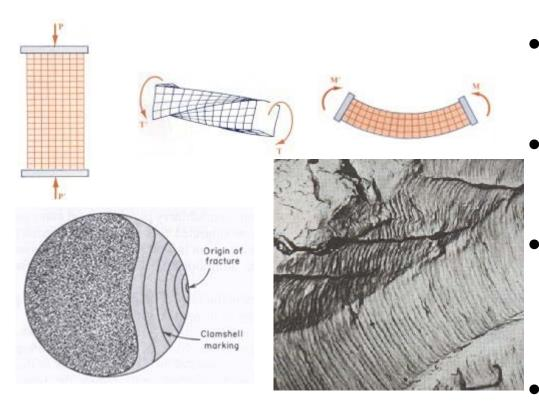
Revisit: Mar. 3 (Creep, Plasticity)

- Plastic flow under constant stress
- Tension, gravity...
- Happens well below yield stress
- Multiple modes (Coble, Nabarro-Herring...)

22.14 – Intro to Nuclear Materials

Fatigue

Revisit: Mar. 3 (Fatigue)



© source unknown. All rights reserved. This content is excluded from our Creative Commons license. For more information, see http://ocw.mit.edu/help/faq-fair-use/.

Repeated application of stress

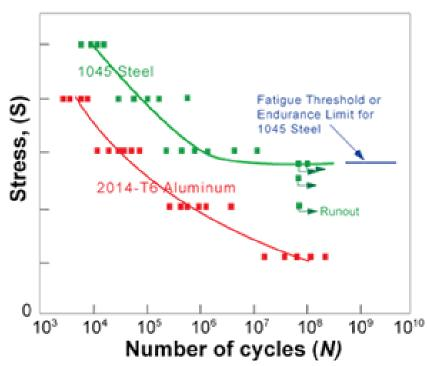
- Can cause cracks to grow
- Induced by
 vibrations,
 mechanical loading
 Telltale "fatigue striations"

Source: www.sv.vt.edu/classes/MSE2094_NoteBook/97ClassProj/anal/kelly/fatigue.html

22.14 - Intro to Nuclear Materials

Fatigue: S-N Curves

Revisit: Mar. 3 (Fatigue)



© Iowa State University. All rights reserved. This content is excluded from our Creative Commons license. For more information, see http://ocw.mit.edu/help/faq-fair-use/.

Stress (S) vs.
 number of cycles
 (N)


 Lower limit of stress (where N is infinite) is the "safe zone"

Source: www.nde-ed.org/EducationResources/CommunityCollege/Materials/Mechanical/S-NFatigue.htm

22.14 - Intro to Nuclear Materials

Ductile/Brittle Fracture

Revisit: Mar. 3 (Fracture)



© International Journal of Modern Engineering. All rights reserved. This content is excluded from our Creative Commons license. For more information, see http://ocw.mit.edu/help/faq-fair-use/.

Ductile Fracture

www.ijme.us/issues/spring2004/IJME_Biomaterial_Revised2.htm

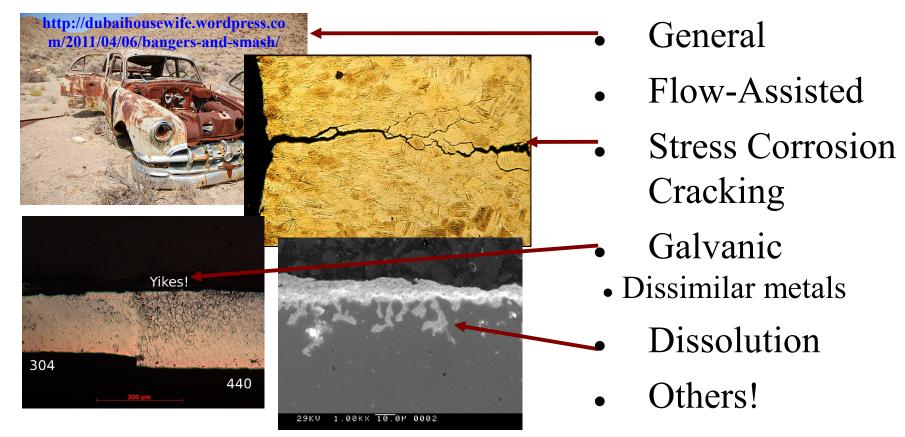
© source unknown. All rights reserved. This content is excluded from our Creative Commons license. For more information, see http://ocw.mit.edu/help/faq-fair-use/.

Brittle Fracture http://site.christensenmaterials.com/Services.html

22.14 - Intro to Nuclear Materials

Types of Corrosion

See 22.72J (Corrosion)

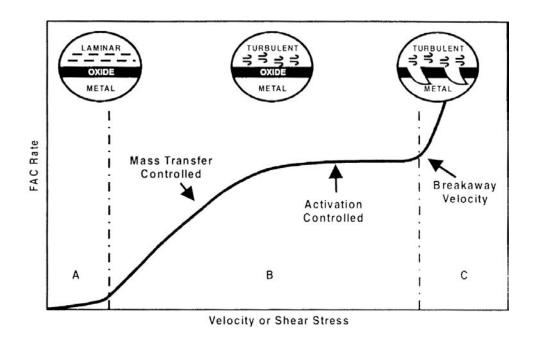


© source unknown. All rights reserved. This content is excluded from our Creative Commons license. For more information, see http://ocw.mit.edu/help/faq-fair-use/.

22.14 – Intro to Nuclear Materials

Flow Assisted Corrosion

See 22.72J (Corrosion)



Courtesy of Elsevier, Inc., http://www.sciencedirect.com. Used with permission. Source: Balbuad-Celerier, F., and F. Barbier. "Investigation of Models to Predict the Corrosion of Steels in Flowing Liquid Lead Alloys." *Journal of Nuclear Materials* 289, no. 3 (2001): 227-42. Corrosion can be limited by solubility in solvent

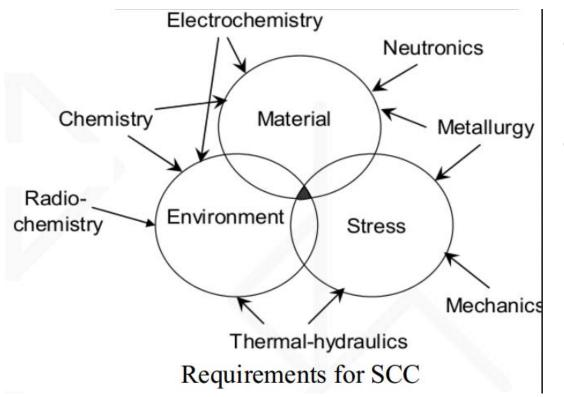
- Flow can transport mass away, letting more dissolve
- Fast flow can erode your materials

Source: F. Balbaud-Celerier and F. Barbier. J. Nucl. Mater., 289(3):227-242 (2001).

22.14 – Intro to Nuclear Materials

SCC

See 22.72J (Corrosion)



© P. Combrade. All rights reserved. This content is excluded from our Creative Commons license. For more information, see http://ocw.mit.edu/help/faq-fair-use/.

Source: P. Combrade, INEST SCC Workshop, Idaho Falls, ID (2013).

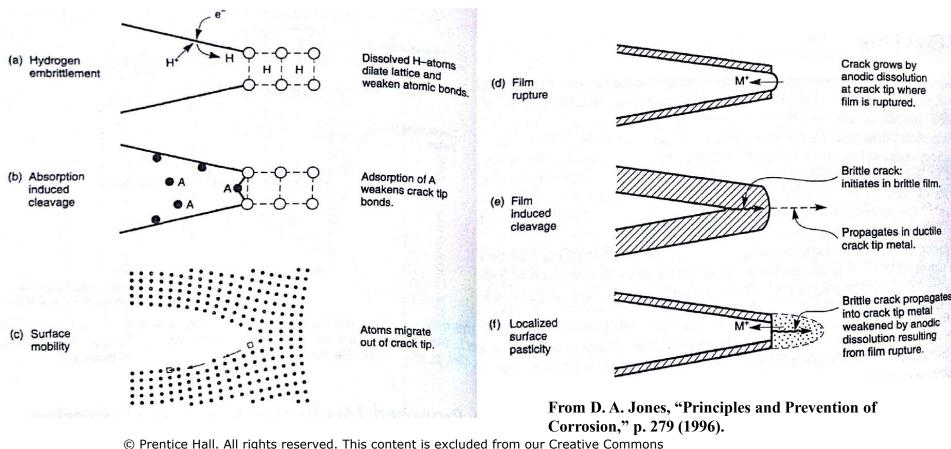
Stress corrosion cracking Requires tensile stress, susceptible

material, aggressive environment

22.14 - Intro to Nuclear Materials

Proposed SCC Mechanisms

See 22.72J (Corrosion)




© Prentice Hall. All rights reserved. This content is excluded from our Creative Commons license. For more information, see http://ocw.mit.edu/help/faq-fair-use/.

22.14 – Intro to Nuclear Materials

SG Tube SCC Crack


See 22.72J (Corrosion)



© source unknown. All rights reserved. This content is excluded from our Creative Commons license. For more information, see http://ocw.mit.edu/help/faq-fair-use/.

22.14 – Intro to Nuclear Materials

Revisit: Mar. 5 (Radiation Damage)

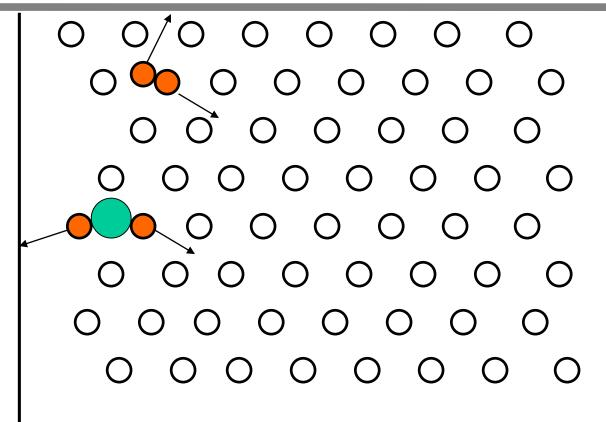


Adapted, in part, from T. Allen in: "Materials Reliability and Degradation Management Issues In Nuclear Power Plants, May 4-7, Materials Aging Institute, France

Revisit: Mar. 5 (Radiation Damage)

Adapted, in part, from T. Allen in: "Materials Reliability and Degradation Management Issues In Nuclear Power Plants, May 4-7, Materials Aging Institute, France

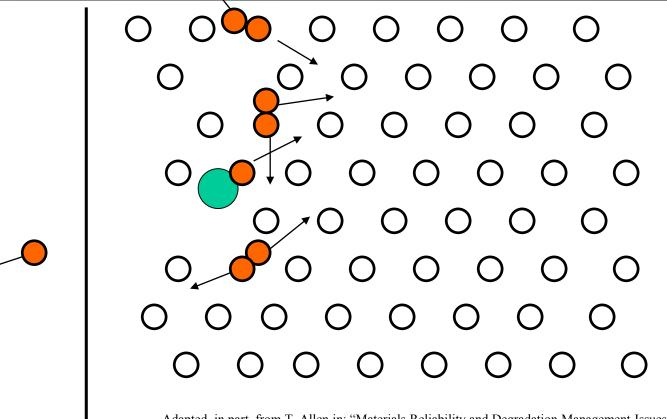
Revisit: Mar. 5 (Radiation Damage)



Adapted, in part, from T. Allen in: "Materials Reliability and Degradation Management Issues In Nuclear Power Plants, May 4-7, Materials Aging Institute, France

22.14 – Intro to Nuclear Materials

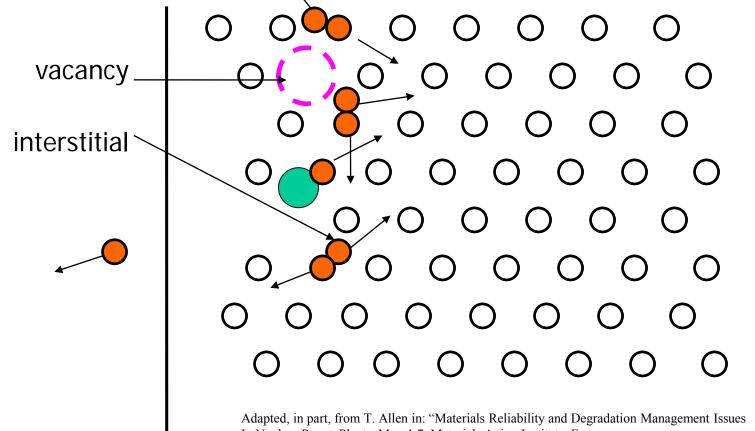
Revisit: Mar. 5 (Radiation Damage)



Adapted, in part, from T. Allen in: "Materials Reliability and Degradation Management Issues In Nuclear Power Plants, May 4-7, Materials Aging Institute, France

22.14 – Intro to Nuclear Materials

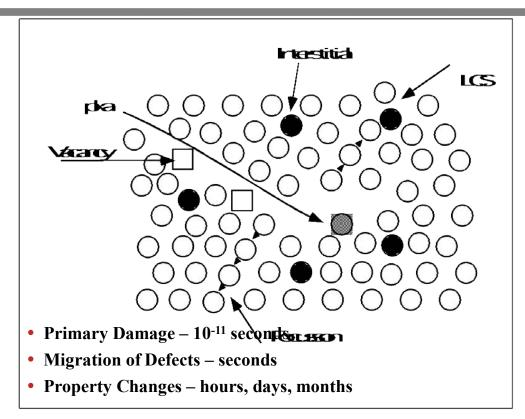
Revisit: Mar. 5 (Radiation Damage)



In Nuclear Power Plants, May 4-7, Materials Aging Institute, France

22.14 – Intro to Nuclear Materials

Radiation Damage: DPA



© Todd Allen. All rights reserved. This content is excluded from our Creative Commons license. For more information, see http://ocw.mit.edu/help/faq-fair-use/.

Adapted, in part, from T. Allen in: "Materials Reliability and Degradation Management Issues In Nuclear Power Plants, May 4-7, Materials Aging Institute, France

Revisit: Mar. 10 (Stopping Power, DPA)

- DPA Displacements per atom
- Measures average
 number of times
 each atom is
 knocked out of
 position

22.14 - Intro to Nuclear Materials

Radiation Damage: DPA vs. Properties

LASREF, 40 C

RTNS-II, 90 C OWR, 90 C **Revisit: Mar. 12 (Radiation Effects)**

- Mechanical
 properties change as
 a function of DPA,
 temperature
 - Normally reduction
 in strength, higher
 Young's modulus,
 lower fracture
 toughness



Adapted, in part, from T. Allen in: "Materials Reliability and Degradation Management Issues In Nuclear Power Plants, May 4-7, Materials Aging Institute, France

22.14 - Intro to Nuclear Materials

300

250

200

150

100

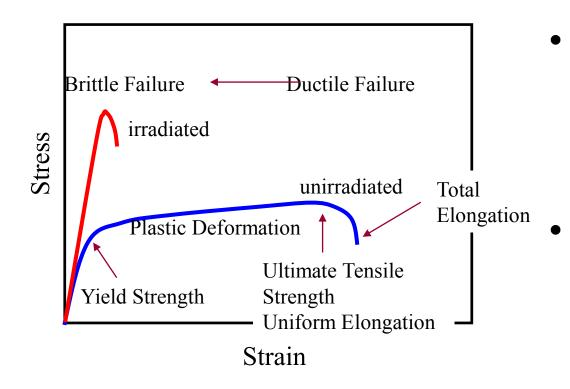
50

0

YIELD STRESS CHANGE, MPa

Radiation Damage: DPA vs. Properties

Revisit: Mar. 12 (Radiation Effects)



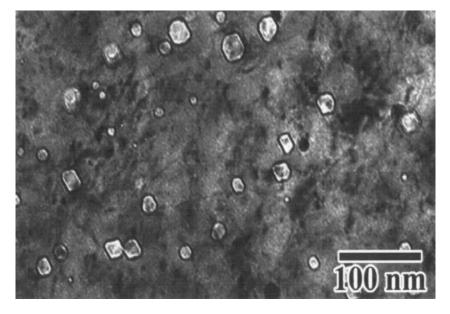
Adapted, in part, from T. Allen in: "Materials Reliability and Degradation Management Issues In Nuclear Power Plants, May 4-7, Materials Aging Institute, France Mechanical properties change as a function of DPA, temperature

Normally reduction
in strength, higher
Young's modulus,
lower fracture
toughness


22.14 - Intro to Nuclear Materials

Radiation Damage: Defect Accumulation

Revisit: Mar. 12 (Radiation Effects)



Void creation



100 nm

Carbide precipitation

Radiation Damage: Void Swelling

Revisit: Mar. 12 (Radiation Effects)

- Void creation (defect accumulation)
 combined with
 hydrogen/helium
 stabilization
- Causes actual dimensional changes!



FLUENCES

BEYOND FFTF GOAL

Adapted, in part, from T. Allen in: "Materials Reliability and Degradation Management Issues In Nuclear Power Plants, May 4-7, Materials Aging Institute, France

22.14 - Intro to Nuclear Materials

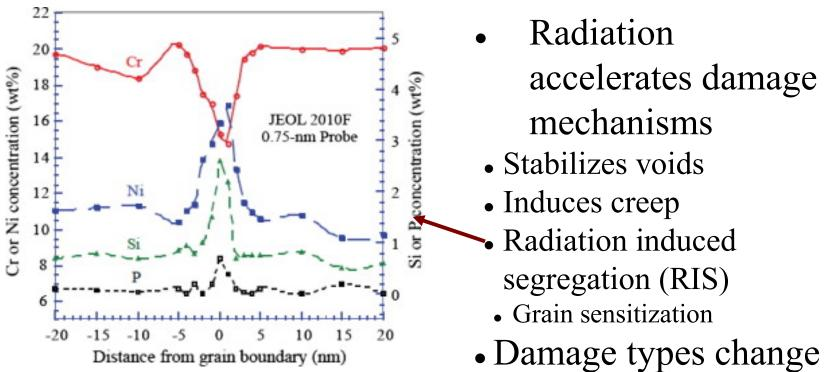
20% CW 316

UNIRRADIATED

CONTROL

Radiation Damage

Revisit: Mar. 12 (Radiation Effects)



Courtesy of Elsevier, Inc., http://www.sciencedirect.com. Used with permission. Source: Was, G. S., et al. "Assessment of Radiation-induced Segregation Mechanisms in Austenitic and Ferritic-martensitic Alloys." *Journal of Nuclear Materials* 411, no. 1-3 (2011): With temperature 41-50.

Radiation-induced segregation in 300-series stainless steel Source: G. S. Was et al., J. Nucl. Mater., 411(1–3), pp. 41-50, 2011.

22.14 - Intro to Nuclear Materials

MIT OpenCourseWare http://ocw.mit.edu

22.14 Materials in Nuclear Engineering Spring 2015

For information about citing these materials or our Terms of Use, visit: http://ocw.mit.edu/terms.