# **National Energy Policy Discussion**

22.811 Fall 2010



Massachusetts Institute of Technology



# Policy overview

- Carbon emission policies
- Energy security
- Economics
- Politics



Massachusetts Institute of Technology

# Policy Overview- Current and Historical

- EISA
- RPS
- Cap & Trade
- CAFÉ
- Low Carbon Fuel Standard
- Stimulus Package
- DOE
  - ARPA-E
  - Loan Guarantee
- EPA
- CAA





Policy overview

# Carbon Emission Policies

- Energy security
- Economics
- Politics



Massachusetts Institute of Technology

# **Carbon Emissions Policy**

The riven Senate, with the decision today not to close out a modest package of energy initiatives focused on oil drilling, is basically saying the following: Don't look for the vital 21st-century energy quest, let alone a reality-based approach to global warming, to begin within the borders of the United States.

- Andrew Revkin, New York Times (August 3, 2010)



# **Carbon Emissions Policy**

• Do we need federal legislation to have national policy in the US?



Massachusetts Institute of Technology

# **Regional Efforts**

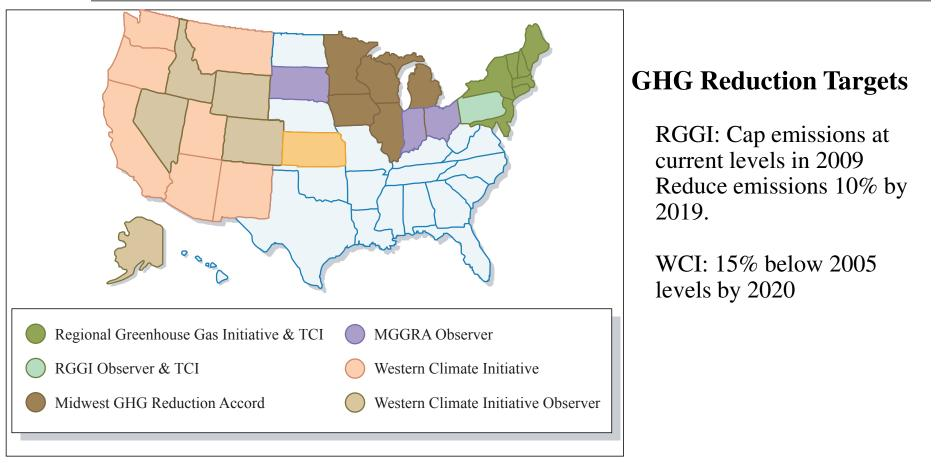


Image by MIT OpenCourseWare.



Massachusetts Institute of Technology

# **State Efforts**

## **Example Policy Measures**

- Renewable Portfolio Standards
- Cap-and-Trade (CA)
- Power Plant Efficiency Standards
- Building Efficiency Standards
- CAFÉ standards
- Low Carbon Fuel Standards
- Adaptation Policy
  - Sea Level Rise
  - Wild Fire
  - Drought

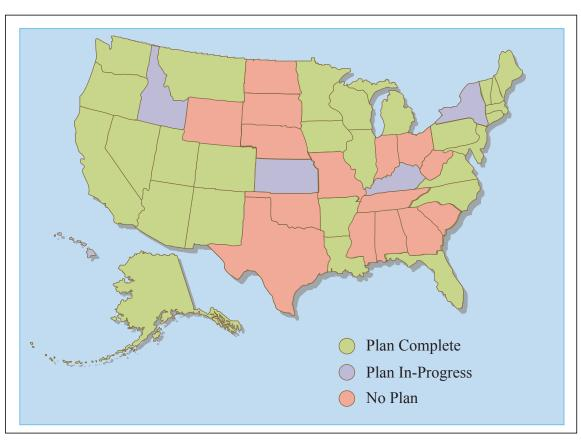


Image by MIT OpenCourseWare.



# **State Efforts**

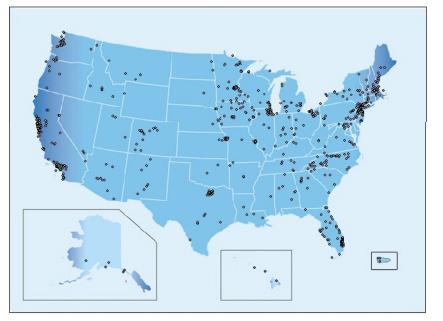
#### **Example State Targets**

- California: 1990 levels by 2020, 80 percent below 1990 by 2050
- Minnesota: 15% below 2005 levels by 2015, 30% below 2005 levels by 2025, 80% below 2005 levels by 2050
- Florida: 1990 levels by 2025, 80% below 1990 levels by 2050
- Illinois:1990 levels by 2020, 60% below 1990 levels by 2050
- Massachusetts: 1990 levels by 2010, 10% below 1990 by 2020, 75-85% below 1990 long-term



# **Local Efforts**

Signatories of the US Mayor's Climate Protection Agreement: 1044 as of 12/1/2010



© The United States Conference of Mayors. All rights reserved. This content is excluded from our Creative Commons license. For more information, see http://ocw.mit.edu/fairuse.

#### **Example Policy Measures**

- Green Building Standards
- Energy Efficiency Retrofit
- Public Transportation
- Land Use Planning
- Community Choice Aggregation
- Financing
- Community Engagement and Education



# **Ecosystem**

Please see ICLEI - Local Governments for Sustainability, Center for Climate Strategies, and U.S. Green Building Council.



Massachusetts Institute of Technology

# Who Needs DC!?



Massachusetts Institute of Technology

# Who Needs DC!?

## QUESTION

Would a decentralized (regional, state, local) climate and energy policy for the United States achieve what we need?

What strengths come with decentralization?

What shortcomings may there be?



Massachusetts Institute of Technology



- Policy overview
- Carbon emission policies
- Energy security
- Economics
- Politics



Massachusetts Institute of Technology

# **Energy Security**

- "Without fuel, they were nothing. They built a house of straw."



Massachusetts Institute of Technology

# What is Energy Security?

- *"The reliable supply of energy at an affordable price."* (IEA, 2001)
- *"Energy security refers to a resilient energy system."* (NCIL, 2001)
- "Energy security has two key dimensions, reliability and resilience. Reliability means users are able to access the energy services they require, when they require them. Resilience is the ability of the system to cope with shocks and change." (New Zealand Ministry of Economic Development, 2006)



# Current Situation in the United States

- Electricity Generation
  - <u>Coal</u>: exports >> imports
  - <u>Natural gas</u>: ~8% imported
  - <u>Uranium ore</u>: Most from foreign sources (Australia, Canada) but U.S. has significant assured resources.
- Petroleum
  - $-\sim 62\%$  imported
- In U.S., energy security is for most discussion purposes equivalent to oil security.



# Why Should We Care?

- "Nine out of ten of the U.S. recessions since World War II were preceded by a spike up in oil prices." (Palgrave, 2005)
- 1956- Suez Crisis

10.5% drop in world oil production; corresponding 2.5% drop in U.S. real GDP (Hamilton, 2003)



# **1973 Oil Crisis**

Photos of cars lined up for gas in Brooklyn removed due to copyright restrictions.



Public domain image from U.S. National Archives.



Massachusetts Institute of Technology

# **1979 Oil Crisis**



Photo by Warren K. Leffler, via Library of Congress, Prints & Photographs Division, U.S. News and World Report Magazine Collection: LC-U9-37734-16A.



Photo by Warren K. Leffler, via Library of Congress, Prints & Photographs Division, U.S. News and World Report Magazine Collection: LC-U9-29102-18.



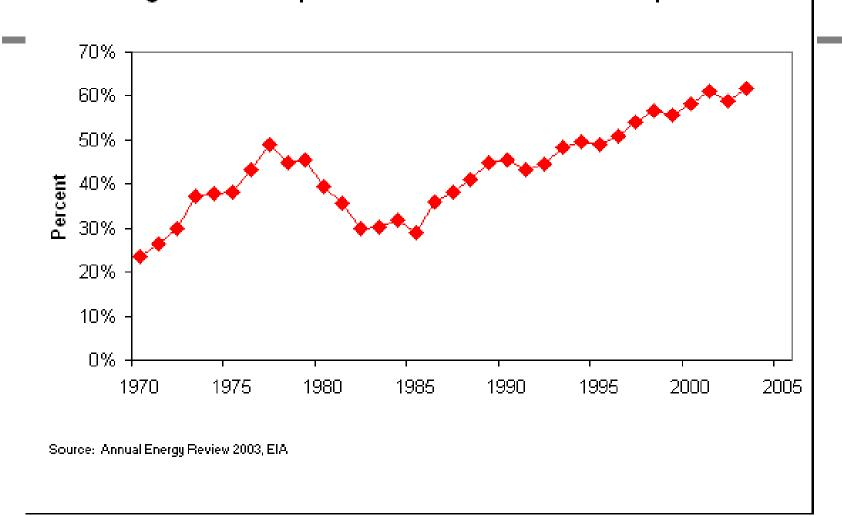


Figure 3. Net Import Share of Petroleum Consumption

Massachusetts Institute of Technology In 2009, 66% of imports from OPEC and Persian Gulf.

# **Providing Energy Security in the U.S.**

- (1) Rely on market forces(2) Foreign relations
  - Diplomacy
  - Military force
- (3) Oil reserve
- (4) Improve vehicle efficiency

Energy Independence through Substitution

- (5) Increase domestic oil production (oil shale, etc.)
- (6) Electric vehicles
- (7) Biofuels
- (8) Hydrogen economy
- (9) Coal-to-liquids
- (10) CNG vehicles





Please see Mad Max, 1979 and Mad Max 2: The Road Warrior, 1981.



Massachusetts Institute of Technology



- Policy overview
- Carbon emission policies
- Energy security
- Economics
- Politics



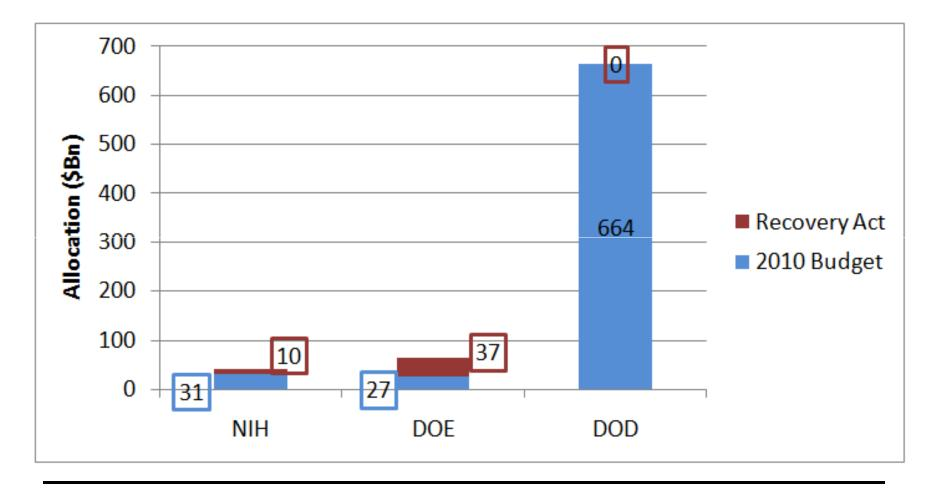
Massachusetts Institute of Technology

# **Total Energy RD&D Investments**

- VC: ~\$8 bn yearly mostly "clean tech"
- Federal Gov't:
  - Recovery Act: \$37 bn total. \$33 bn "clean tech"
  - DOE: \$27 bn total. \$13 bn "clean tech"
- Corporate R&D: probably in between VC and Fed spending

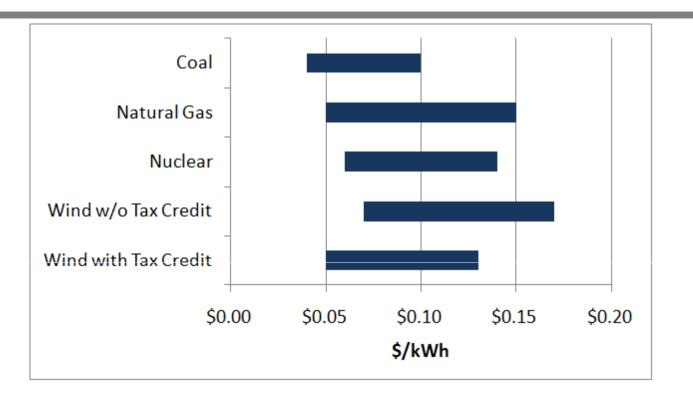


# **Comparable Federal Gov't Budgets**



### Massachusetts Institute of Technology

# **Levelized Cost of Electricity**

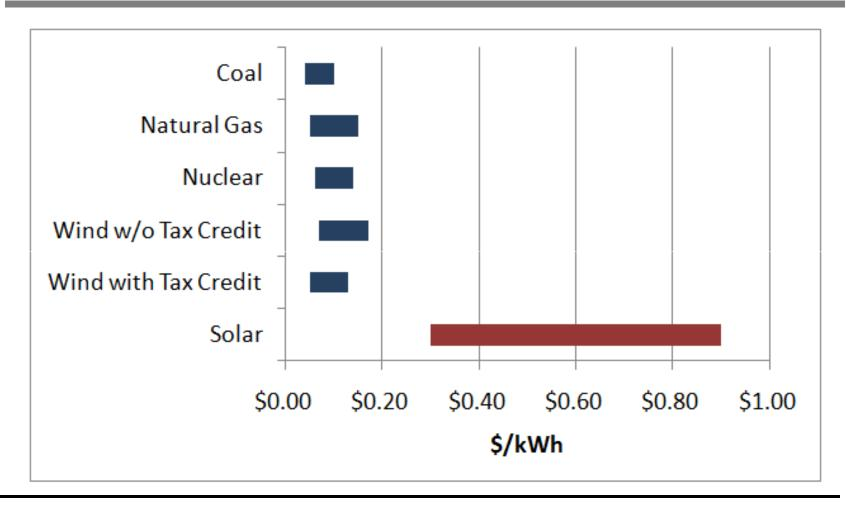


Note 1: LCOE is an inappropriate measure of the cost of wind. LCOE erroneously values all kWh identically. Peak electricity prices > off peak electricity prices. Wind production profile is stronger in off-peak. Thus, LCOE "under-costs" wind.

Note 2: Wind integration costs are typically 10% of LCOE



# **Levelized Cost of Electricity**





Massachusetts Institute of Technology



- Policy overview
- Carbon emission policies
- Energy security
- Economics





Massachusetts Institute of Technology

# **Short Term Thinking Dominates**

Cartoons about climate change prediction and summit removed due to copyright restrictions.

# **Republicans Deny Warming**

Comic by Tom Toles removed due to copyright restrictions.

- Pew Research Center 2010:
  - 53% of Republicans say there is absolutely no evidence of global warming.
  - 70% "Tea Party" supporters said no evidence
- Pew Research Center 2007:
  - 62% of Republicans said there WAS evidence

- Why the shift? Is this an accurate portrayal of Republicans?
- http://www.youtube.com/watch?v=\_7h08RDYA5E



## **Democrats Fear Political Backlash**

Cartoon about President Obama and climate change removed due to copyright restrictions.

• Pew Research Center 2010:

- 79% of Democrats believe climate change is occurring, relatively unchanged from previous years
- Even with 59 members in the Senate, Bill could not be passed without threat of filibuster



## What Do We Do Now?



Courtesy of R. J. Matson. Used with permission.



MIT OpenCourseWare http://ocw.mit.edu

#### 22.081J / 2.650J / 10.291J / 1.818J / 2.65J / 10.391J / 11.371J / 22.811J / ESD.166J Introduction to Sustainable Energy Fall 2010

For information about citing these materials or our Terms of Use, visit: http://ocw.mit.edu/terms.