1.

$$|\vec{k}_1| = |\vec{k}_2| = \frac{2\pi}{\lambda}$$

$$\vec{k}_1 = \frac{2\pi}{\lambda} (\sin 30\,\hat{}\,\hat{x} + \cos 30\,\hat{}\,\hat{z}) = \frac{2\pi}{\lambda} \left(\frac{1}{2}\hat{x} + \frac{\sqrt{3}}{2}\hat{z} \right)$$

$$\vec{k}_2 = \frac{2\pi}{\lambda} (\cos 45\,\hat{}\,\hat{x} + \sin 45\,\hat{}\,\sin 30\,\hat{}\,\hat{y} + \sin 45\,\hat{}\,\cos 30\,\hat{z})$$

$$= \frac{2\pi}{\lambda} \left(\frac{\sqrt{2}}{2}\hat{x} + \frac{\sqrt{2}}{4}\hat{y} + \frac{\sqrt{6}}{4}\hat{z} \right)$$

Assuming $|E_1| = |E_2| = 1$,

$$E_{1}(x,y,z) = e^{i\vec{k}_{1}\cdot\vec{r}} = e^{i\frac{2\pi}{\lambda}(\frac{x}{2} + \frac{\sqrt{3}}{2}z)} \equiv e^{i\phi_{1}}$$

$$E_{2}(x,y,z) = e^{i\vec{k}_{2}\cdot\vec{r}} = e^{i\frac{2\pi}{\lambda}(\frac{\sqrt{2}}{2}x + \frac{\sqrt{2}}{4}y + \frac{\sqrt{6}}{4}z)} \equiv e^{i\phi_{2}}$$
 interference pattern I

$$I = |E_1 + E_2|^2 = |E_1|^2 + |E_2|^2 + 2|E_1||E_2|\cos(\phi_1 - \phi_2)$$

= 2[1 + \cos(\phi_1 - \phi_2)]

(a) In the xy-plane, z = 0

$$\phi_1 = \frac{2\pi}{\lambda} (x/2)$$

$$\phi_2 = \frac{2\pi}{\lambda} \left(\frac{\sqrt{2}}{2} x + \frac{\sqrt{2}}{4} y \right)$$

$$\phi_1 - \phi_2 = \frac{2\pi}{\lambda} \left[\left(\frac{1}{2} - \frac{\sqrt{2}}{2} \right) x - \frac{\sqrt{2}}{4} y \right] = \Delta \phi$$

 $I = 2[1 + \cos \Delta \phi]$ so the profile is a sinusoidal profile. The maxima are along the lines whose equation is:

$$\frac{2\pi}{\lambda} \left[\left(\frac{1}{2} - \frac{\sqrt{2}}{2} \right) x - \frac{\sqrt{2}}{4} y \right] = 2m\pi, \text{ where } m \in \mathbb{Z}$$

$$\frac{1 - \sqrt{2}}{2} x - \frac{\sqrt{2}}{4} y = m\lambda$$

(b) For the plane $z = \lambda$

$$\phi_1 = \frac{2\pi}{\lambda} \left(\frac{1}{2} x + \frac{\sqrt{3}}{2} \lambda \right)
\phi_2 = \frac{2\pi}{\lambda} \left(\frac{\sqrt{2}}{2} x + \frac{\sqrt{2}}{4} y + \frac{\sqrt{6}}{4} \lambda \right)$$

$$\Delta \phi = \frac{2\pi}{\lambda} \left[\frac{1 - \sqrt{2}}{2} x + \frac{\sqrt{2}}{4} y + \frac{2\sqrt{3} - \sqrt{6}}{4} \lambda \right]$$

 $I=2[1+\cos\Delta\phi]$, so the interference pattern is still a sinusoid (i.e. a set of linear fringes). The maxima occur when $\Delta\phi=2\pi m, m\in\mathbb{Z}$. The equation of the fringe lines are:

$$\frac{2\pi}{\lambda} \left(\frac{1 - \sqrt{2}}{2} x + \frac{\sqrt{2}}{4} y + \frac{2\sqrt{3} - \sqrt{6}}{4} \lambda \right) = 2\pi m, m \in \mathbb{Z}$$

$$\frac{1-\sqrt{2}}{2}x + \frac{\sqrt{2}}{4}y = \left(m - \frac{2\sqrt{3} - \sqrt{6}}{4}\right)\lambda$$

Note that the slopes are the same as 1a, but the maxima are shifted.

(c) In the yz-plane, x = 0

$$\phi_1 = \frac{2\pi}{\lambda} \left(\frac{\sqrt{3}}{2} z \right)
\phi_2 = \frac{2\pi}{\lambda} \left(\frac{\sqrt{2}}{4} y + \frac{\sqrt{6}}{4} z \right)$$

$$\Delta \phi = \frac{2\pi}{\lambda} \left[-\frac{\sqrt{2}}{4} y + \left(\frac{\sqrt{3}}{2} - \frac{\sqrt{6}}{4} \right) z \right]$$

We also observe a set of fringes along the lines where $\Delta \phi = 2m\pi$, i.e. $-\frac{\sqrt{2}}{4}y + \frac{2\sqrt{3}-\sqrt{6}}{4}z = m\lambda, m \in \mathbb{Z}$

2.

Plane wave:
$$E_{\rm pl} = |E_{\rm pl}| e^{i\frac{2\pi}{\lambda}z}$$

Spherical wave: $E_{\rm sp} = \frac{|E_{\rm sp}|}{\alpha z} e^{i\frac{2\pi}{\lambda}z} e^{i\pi\frac{(x^2+y^2)}{\lambda z}}$

(a) At $z = 1000\lambda$, assuming the amplitudes of the two waves are equal:

$$\begin{split} E_{\rm pl} &= e^{i\phi_{\rm pl}} \text{ where } \phi_{\rm pl} = \frac{2\pi}{\lambda}z \\ E_{\rm sp} &= e^{i\phi_{\rm sp}} \text{ where } \phi_{\rm sp} = \frac{2\pi}{\lambda}z + \frac{\pi}{\lambda z}(x^2 + y^2) \\ \Delta\phi &= \phi_{\rm sp} - \phi_{\rm pl} = \frac{\pi}{\lambda z}(x^2 + y^2) \end{split}$$

We have bright fringes where $\Delta \phi = 2\pi m$, $m = 0, 1, 2 \dots$, so $\frac{x^2 + y^2}{2z} = m\lambda$. At $z = 1000\lambda \rightarrow x^2 + y^2 = 2000\lambda^2 m$, $m = 0, 1, 2, 3 \dots$, which is a set of concentric rings of radii $R = \lambda \sqrt{2000m}$, $m = 0, 1, 2, 3 \dots$

(b) At $z = 2000\lambda$, the amplitude of the spherical wave decreases by a factor of 1/2 (energy conservation).

$$\left. \begin{array}{l} E_{\rm pl} = e^{i\phi_{\rm pl}} \\ E_{\rm sp} = \frac{1}{2} e^{i\phi_{\rm sp}} \end{array} \right\} I = 1 + \left(\frac{1}{2}\right)^2 + 2(1) \left(\frac{1}{2}\right) \cos \Delta \phi = \frac{5}{4} + \cos \Delta \phi$$

The maxima are given by $\Delta \phi = 2\pi m$.

$$\frac{x^2 + y^2}{2z} = m\lambda \Rightarrow x^2 + y^2 = 4000\lambda^2 m$$

Therefore the maxima are concentric circles of radii $R=20\lambda\sqrt{10m},\,m=0,1,2,\ldots$

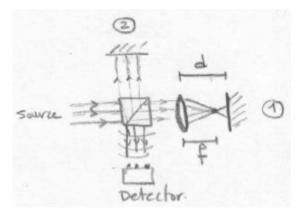
- (c) Observations:
 - i. The interference pattern is a set of concentric circles whose radii are given by

$$R_m = \sqrt{2z\lambda m}$$

- ii. The radius of the first fringe (R_1) increases with both λ and z
- iii. At a certain distance z, the spacing between the fringes decreases as we go radially outwards.

 $\Delta R_m = \sqrt{2z\lambda}(\sqrt{m} - \sqrt{m-1})$

(d) If we insert a lens in branch 1 of a Michelson interferometer, the lens focuses the plane wave to a point at its back focal plane.




After reflecting off the mirror, the lens is effectively imaging a point source at a distance (d - f) + d = 2d - f; thus it forms a point source image at S_i , where

$$\frac{1}{S_i} = \frac{1}{f} - \frac{1}{S_0} = \frac{1}{f} - \frac{1}{2d - f} = \frac{2(d - f)}{f(2d - f)}$$
$$S_i = \frac{f(2d - f)}{2(d - f)}$$

If d = f, i.e. $S_i = \infty$, we get a plane wave back and the output is a uniform intensity, because we would be observing the interference of two on-axis plane waves.

If $d \neq f$, we get circular fringes due to the interference of a plane wave and a spherical wave.

3. The general off-axis plane wave propagates at θ with respect to the z axis.



The off-axis plane wave equation is:

$$E_{\rm pl} = |E_{\rm pl}| e^{i\frac{2\pi}{\lambda}(x\sin\theta + z\cos\theta)}$$

The equation of the spherical wave is:

$$E_{\rm sp} = \frac{|E_{\rm sp}|}{\alpha z} e^{i\frac{2\pi}{\lambda}z} e^{i\frac{\pi}{\lambda z}(x^2 + y^2)}$$

(a) Assuming the amplitudes are equal at $z = 1000\lambda$, $I = 2|E_{\rm pl}|^2(1 + \cos\Delta\phi)$, where $\Delta\phi = \phi_{\rm sp} - \phi_{\rm pl}$:

$$\phi_{\rm sp} = \frac{2\pi}{\lambda} z + \frac{\pi}{\lambda z} (x^2 + y^2)
\phi_{\rm pl} = \frac{2\pi}{\lambda} (x \sin \theta + z \cos \theta)$$

$$\Delta \phi = \frac{\pi}{\lambda z} x^2 - \frac{2\pi}{\lambda} \sin \theta x + \frac{\pi}{\lambda z} y^2 + \frac{2\pi}{\lambda} z (1 - \cos \theta)$$

Bright fringes occur when $\Delta \phi = 2\pi m$:

$$\frac{1}{2z}x^{2} - (\sin\theta)x + \frac{1}{2z}y^{2} = m\lambda - z(1 - \cos\theta)$$

$$x^{2} - 2z\sin\theta x + z^{2}\sin^{2}\theta + y^{2} = \underbrace{2z[m\lambda - z(1 - \cos\theta)] + z^{2}\sin^{2}\theta}_{R_{m}^{2}} \dots \quad \text{(Eq. A)}$$


$$(x - z\sin\theta)^{2} + y^{2} = R_{m}^{2}$$

(b) At $z = 2000\lambda$, $|E_{sp}| = \frac{1}{2}|E_{pl}|$

$$I = |E_{\rm pl}|^2 \left(\frac{5}{4} + \cos \Delta \phi\right)$$

The fringes are still given by equation A where $z = 2000\lambda$. This gives a bigger shift along the x-axis and lower contrast in the fringes as well as larger spacing of peaks.

4. We sketch the system as follows:



The $m^{\rm th}$ plane wave is at an angle $\theta_m = \theta_0 + m\Delta\theta$

$$E_m = e^{i\frac{2\pi}{\lambda}[\cos\theta_m z + \sin\theta_m x]}$$

Assuming small angles (paraxial approximation), $\theta_m \ll 1$

$$\cos \theta_m \approx 1, \sin \theta_m \approx \theta_m = \theta_0 + m\Delta\theta$$

 $E_m \approx e^{i\frac{2\pi}{\lambda}(z+\theta_m x)} = e^{i\frac{2\pi}{\lambda}(z+\theta_0 x+m\Delta\theta x)}$

Adding all the plane waves,

$$E_T = \sum_{m=0}^{N-1} E_m$$

$$= \sum_{m=0}^{N-1} e^{i\frac{2\pi}{\lambda}(z+\theta_0 x + m\Delta\theta x)}$$

$$= e^{i\frac{2\pi}{\lambda}z} e^{i\frac{2\pi}{\lambda}\theta_0 x} \sum_{m=0}^{N-1} (e^{i\frac{2\pi}{\lambda}x\Delta\theta})^m$$
Geometric series: $\theta_0 = 1$, $r = e^{i\frac{2\pi}{\lambda}x\Delta\theta}$

$$\therefore E_T = e^{i\frac{2\pi}{\lambda}z} e^{i\frac{2\pi}{\lambda}\theta_0 x} \cdot \frac{1 - e^{i(\frac{2\pi}{\lambda}Nx\Delta\theta)}}{1 - e^{i(\frac{2\pi}{\lambda}x\Delta\theta)}} = e^{i\frac{2\pi}{\lambda}z} e^{i\frac{2\pi}{\lambda}\theta_0 x} \cdot \frac{1 - e^{i\phi_1}}{1 - e^{i\phi_2}}$$

$$= e^{i\frac{2\pi}{\lambda}z} e^{i\frac{2\pi}{\lambda}\theta_0 x} \cdot \frac{e^{i\frac{\phi_1}{2}}}{e^{i\frac{\phi_2}{2}}} \cdot \frac{e^{-i\frac{\phi_1}{2}} - e^{i\frac{\phi_1}{2}}}{e^{-i\frac{\phi_2}{2}} - e^{i\frac{\phi_2}{2}}}$$

$$|E_T|^2 = \left| \frac{e^{-i\frac{\phi_1}{2}} - e^{i\frac{\phi_1}{2}}}{e^{-i\frac{\phi_2}{2}} - e^{i\frac{\phi_2}{2}}} \right|^2 = \left(\frac{2i\sin(\frac{\phi_1}{2})}{2i\sin(\frac{\phi_2}{2})} \right)^2 = \frac{\sin^2(\frac{\phi_1}{2})}{\sin^2(\frac{\phi_2}{2})}$$

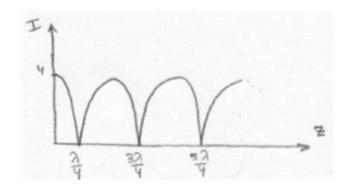
5. Forward propagating plane wave: $\vec{k}_1 = \frac{2\pi}{\lambda}\hat{z}$

Backward propagating plane wave: $\vec{k}_2 = -\frac{2\pi}{\lambda}\hat{z}$

$$E_1 = e^{i(\frac{2\pi}{\lambda}z - \omega t)}, \quad E_2 = e^{i(-\frac{2\pi}{\lambda}z - \omega t)}$$

$$I = 2(1 + \cos \Delta \phi), \text{ where } \Delta \phi = \phi_1 - \phi_2 = \frac{4\pi}{\lambda}z$$

$$\therefore I = 2\left[1 + \cos\left(\frac{4\pi}{\lambda}z\right)\right] = 4\cos^2\left(\frac{2\pi}{\lambda}z\right)$$



Note that although we did not ignore the time dependence of each wave (ωt) , the interference wave is independent of time, thus the term "standing wave."

MIT OpenCourseWare http://ocw.mit.edu

2.71 / 2.710 Optics Spring 2009

For information about citing these materials or our Terms of Use, visit: http://ocw.mit.edu/terms.