3.23 Electrical, Optical, and Magnetic Properties of Materials Fall 2007

For information about citing these materials or our Terms of Use, visit: http://ocw.mit.edu/terms.

3.23 Fall 2007 – Lecture 25

3.23 Electronic, Optical and Magnetic Properties of Materials - Nicola Marzari (MIT, Fall 2007)

Exam

- Monday 17, 9am-12noon
- 2 questions on electronics, 1 on optics, 1 on magnetic

PEN(S), CALCULATOR (THAT WORKS) I SHEFT · BAND STRUCTURE (Si, Ge, Ga AS)

Syllabus

- From particles to waves: the Schrödinger equation
- The mechanics of quantum mechanics: operators, expectation values
- Measurements and probabilities. The harmonic oscillator.
- The hydrogen atom and the periodic table
- Periodicity and phonons
- Electrons in a lattice: Bloch's theorem
- The nearly-free electron model
- The tight-binding model. Band structures
- Metals, semiconductors and insulators
- Intrinsic and extrinsic semiconductors
- Transport of heat and electricity
- The p-n diode

3.23 Electronic, Optical and Magnetic Properties of Materials - Nicola Marzari (MIT, Fall 2007)

Syllabus

- Electromagnetism in dielectric media
- Classic propagation of waves
- Optical materials and refractive index
- Interband absorption
- Excitons and luminescence
- Fundamental of ferromagnetic materials
- Hysteresis loop and driving energies
- Hard materials and permanent magnets
- Soft materials: thin films and nanoparticles. Spintronics and GMR
- Spin valves, spin switches, and spin tunneling

Last time

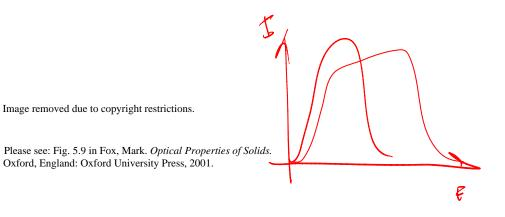
- Fermi's golden rule, joint density of states
- Perturbing Hamiltonian, selection rules
- Frequency-dependence of band adsorption in direct or indirect band gap SC. Absorption above the band edge
- Excitons and exciton absorption
- Luminescence: low-carrier density; degeneracy.

3.23 Electronic, Optical and Magnetic Properties of Materials - Nicola Marzari (MIT, Fall 2007)

Study

 Fox, Optical Properties of Solids, Chap. 7.5, 9.4, 10.4

Photoluminescence spectroscopy



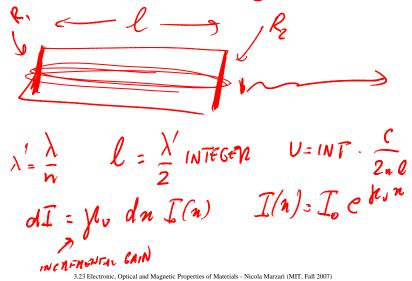
3.23 Electronic, Optical and Magnetic Properties of Materials - Nicola Marzari (MIT, Fall 2007)

Electroluminescence: LED

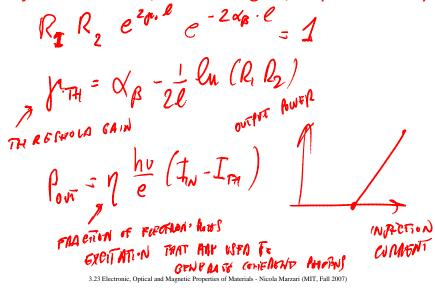
Image removed due to copyright restrictions.

Please see: Fig. 5.12 and 5.13 in Fox, Mark. Optical Properties of Solids. Oxford, England: Oxford University Press, 2001.

Diode laser: resonant longitudinal modes



Injection current, threshold gain, slope efficiency



Electroluminescence: diode laser

Image removed due to copyright restrictions.

Please see: Fig. 5.16 in Fox, Mark. Optical Properties of Solids. Oxford, England: Oxford University Press, 2001.

3.23 Electronic, Optical and Magnetic Properties of Materials - Nicola Marzari (MIT, Fall 2007)

Solid state lasers

Image removed due to copyright restrictions.

Please see: Fig. 9.12 in Fox, Mark. Optical Properties of Solids. Oxford, England: Oxford University Press, 2001.

Plasmons Hecketrons x unit volum.

$$N = \frac{Neu}{\varepsilon_{\pi}}$$
of Solids.

$$Nm \frac{d^{2}u}{dt^{2}} = -Ne\varepsilon$$

$$= -\left(\frac{N^{2}e^{2}}{\varepsilon_{0}}\right)u$$

$$Wp = \left(\frac{Ne^{2}}{\varepsilon_{0}}\right)^{\frac{1}{2}}$$

Image removed due to copyright restrictions.

Please see: Fig. 7.12 in Fox, Mark. *Optical Properties of Solids*. Oxford, England: Oxford University Press, 2001.

3.23 Electronic, Optical and Magnetic Properties of Materials - Nicola Marzari (MIT, Fall 2007)

Plasmonics

Images removed due to copyright restrictions. Please see: The Cover, *Nature Materials* 2 (April 2003). Please see: http://www.webexhibits.org/causesofcolor/images/content/plate-VIII-01.jpg.

Polarons

Image removed due to copyright restrictions.

Please see: Fig. 10.8 in Fox, Mark. Optical Properties of Solids. Oxford, England: Oxford University Press, 2001.

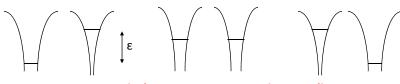
3.23 Electronic, Optical and Magnetic Properties of Materials - Nicola Marzari (MIT, Fall 2007)

Electron Transfer

- Electron transfer mediated by polar solvent fluctuations.
- Juff Heling of Docur when reactant and product are degenerate

Image removed due to copyright restrictions.

Please see Fig. 2 in Sit, P. H.-L., et al. "Realistic, Quantitative Descriptions of Electron-tranfer Reactions: Diabatic Free-energy Surfaces from First-principles Molecular Dynamics." arXiv:cond-mat/0606310v1 [cond-mat.mtrl-sci], 2006.



• $\epsilon = \epsilon_{product} - \epsilon_{reactant}$ is the energy gap or reaction coordinate

R. A. Marcus, J. Chem. Phys. 43, 679 (1965) A. Warshel, J. Chem. Phys. 86, 2218 (1982)

D. Chandler, Classical and Quantum Dynamics in Condensed Phase Simulations, pp. 25-49 (1998) 2.23 Electronic, Optical and Magnetic Properties of Materials - Nicola Marzin (MI1, Pall 2007)

Ferrous-ferric self-exchange

Image removed due to copyright restrictions.

Please see: Fig. 1 in Sit, P. H.-L., et al. "Realistic, Quantitative Descriptions of Electron-tranfer Reactions: Diabatic Free-energy Surfaces from First-principles Molecular Dynamics." arXiv:cond-mat/0606310v1 [cond-mat.mtrl-sci], 2006.

- ΔG is the free-energy barrier of the reaction
- λ (reorganization energy) is the difference in free energy between product and reactant in the optimum atomic configuration for the reactant

3.23 Electronic, Optical and Magnetic Properties of Materials - Nicola Marzari (MIT, Fall 2007)

The colour of gems



Fe²¹ Ti^ht

Image from Wikimedia Commons, http://commons.wikimedia.org



Images removed due to copyright restrictions.

Please see: Fig. 10.10 and 10.11 in Fox, Mark. Optical Properties of Solids. Oxford, England: Oxford University Press, 2001.