Frameworks and Models in Engineering Systems Engineering Systems Design (ESD.04J/1.041J) Spring 2007

Modeling Concepts

DISPLAYS

SPEAKER: Joseph M. Sussman MIT

April 3, 2007

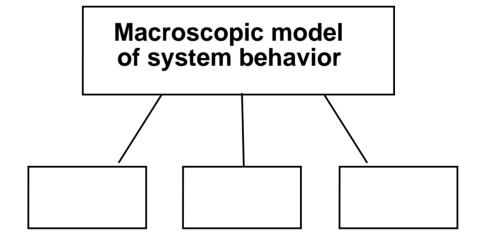
Introduction to Transportation Systems

Sussman, Joseph M., Artech House Publishers, Boston and London, 2000.

Chapter 11: Modeling Concepts

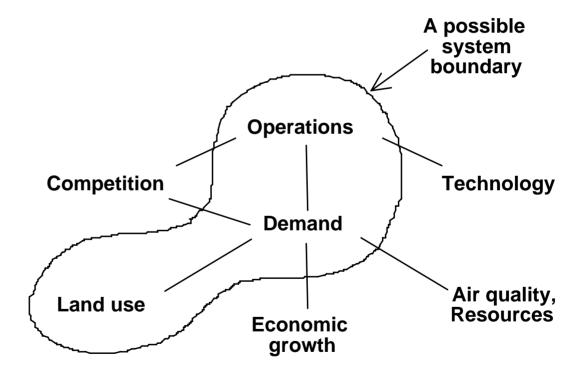
Hierarchies of Models

Detailed models of component behavior



Modeling Issues

Boundaries



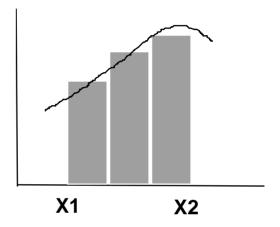
5

- Macroscopic vs. Microscopic Models
- Static vs. Dynamic Models
- Stochastic vs. Deterministic Models

- Linear vs. Non-Linear
 - ◆ Linear vs. non-linear models is a good example of the trade-off between constructing models that can produce answers relatively easily versus models that represent the world better but turn out to be more difficult to "solve" in generating actual answers.
 - ◆ Linear vs. non-linear models illustrate the trade-off between *reality in representation* and ease in generating solutions.

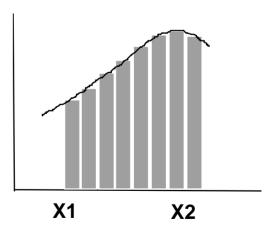
Continuous vs. Discrete Models

"Gross" Representation



"Detailed" Representation

Figure 11.4



 Numerical Simulation vs. "Closed Form" Solution

A Simulation -- Stepping a Model through Time

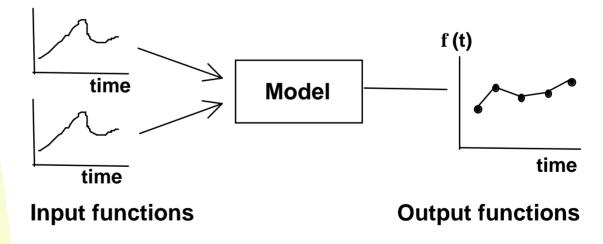


Figure 11.5

- Behavioral vs. Aggregate Models
- Physical vs. Mathematical Models

- Solution Techniques
 - Getting answers from the model is fundamental to what transportation professionals do.
 - ◆ Transportation professionals can have billions and billions of options, so coming up with some efficient method for mathematically searching through decision space using optimization theory is critical.
 - ◆ Sometimes, scaling down the problem to make it easier to solve is an appropriate strategy when we develop models to predict performance.
 - Deciding between "simple" representations using closed-form mathematical solutions or "complex" simulation models to generate answers is very important.

Why We Model

- To understand
- To explain
- To predict
- To improve

"What are we going to use the results for?"

All models are wrong. However, some are useful.

- Transportation systems are complex, dynamic, and internally interconnected as well as interconnected with other complex dynamic systems (e.g., the environment, the economy).
- They vary in space and time (at different scales for different components). Service is provided on complex networks. The systems are stochastic in nature.
- Human decision-makers with complex decision calculi make choices that shape the transportation system.
- Modeling the entire system is almost unthinkable. Our challenge is to choose relevant subsystems and model them appropriately for the intended purpose, mindfully reflecting the boundary effects of the unmodeled components.

Issues in Model Building

Our model does not work in practice because it is true; rather we hold our model to be true because it works in practice.

Issues in Model Building (continued)

- ◆ Time and Resources
- Data
- Designing a Successful Model
- Ease of Use
- Convincing Models
- Growth Path
- Produce Benefits

Issues in Model Building (continued)

- Measuring Model Success
 - ◆ Research View: The ways in which people in practice and those in academia measure the success of models may differ substantially. Think about concepts like unique solutions and assuring that there is a strong theoretical base.
 - ◆ Practice View: "Does it help me in my job? Does it make me be a better Vice-President - Marketing than I was before I had this model?"