14.54 International Trade —Lecture 12: Specific Factors Model (II)—

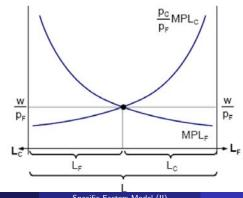
- Refresher on Specific Factor Model
- Iffects of Changes in Factor Endowments
- Sactor Abundance and Comparative Advantage

Graphs on slides 4, 10, 11, 15, 16, and 18-22 are courtesy of Marc Melitz. Used with permission.

- The technologies for producing C and F are now represented by two production functions: $Q_C = F_C(K_C, L_C)$ and $Q_F = F_F(K_F, L_F)$
- The capital allocated to each sector $(K_C \text{ and } K_F)$ is fixed
- The labor allocated to each sector $(L_C \text{ and } L_F)$ can change in response to outside shocks
 - Subject to an aggregate endowment constraint: $L = L_C + L_F$ where L is fixed

Determination of Factor Prices and Labor Allocation

- Factors (labor and capital) are paid the value of their marginal products
 - Capital: $r_C = p_C MPK_C$ and $r_F = p_F MPK_F$
 - Labor: $w = p_C MPL_C = p_F MPL_F$
- Think of wage in terms of purchasing power in units of F: $w/p_F = MPL_F = (p_C/p_F)MPL_C$



14.54 (Week 7)

The Dutch Disease

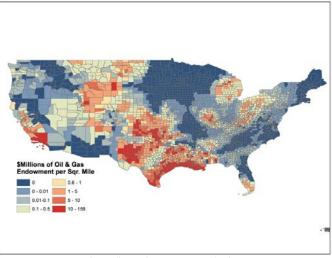


Courtesy of Skitterphoto. Image is in the public domain.

- What's Dutch about it?
 - In 1959, the Netherlands found the largest natural gas field in Europe
- Why is it a disease?
 - Expansion of commodity sector makes other sector, like manufacturing, less competitive
 - If you think that manufacturing is too small, that is a disease

New Dutch Diseases?

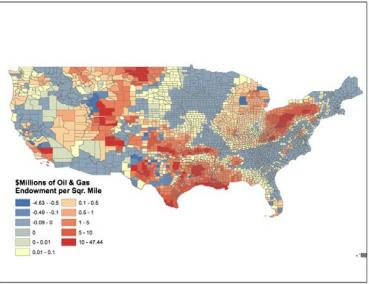
Fracking in the United States: Oil and Gas Endowments in 1960



Courtesy of Hunt Allcott and Dan Keniston. Used with permission.

New Dutch Diseases?

Fracking in the United States: Oil and Gas Endowments Today



Courtesy of Hunt Allcott and Dan Keniston. Used with permission.

New Dutch Diseases?

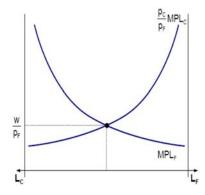
It does not have to be oil!



Image is in the public domain.

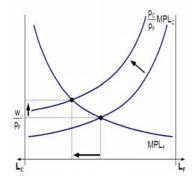
Changes in Factor Endowments

- What is the effect of factor accumulation on the welfare of all factors?
- Consider first the case of a small open economy (so p^T unaffected by factor accumulation)
- Consider first an increase in a fixed factor (K_C for example)
 - How are MPL curves affected?
 - What happens to allocation of labor across sectors?



Changes in Factor Endowments

- What is the effect of factor accumulation on the welfare of all factors?
- Consider first the case of a small open economy (so p^T unaffected by factor accumulation)
- Consider first an increase in a fixed factor (K_C for example)
 - How are MPL curves affected?
 - What happens to allocation of labor across sectors?



Effects of Kc Increase on Welfare

- What happens to welfare of workers?
 - $w/p_F \nearrow$ and thus $w/p_C \nearrow$ since $p_C/p_F \rightarrow$
 - So the welfare of workers increases
- What happens to welfare of capital owners in F sector?
 - $r_F/p_F = MPK_F \searrow$ since $L_F \searrow$ and thus $r_F/p_C \searrow$
 - So the welfare of capital owners in F decreases
- What happens to welfare of capital owners in C sector?
 - $r_C/p_C = MPK_C$
 - Conflicting effect of $L_C \nearrow$ and $K_C \nearrow$ which effect dominates?
 - We know that $MPL_C \nearrow$: this means that $\%\Delta K_C > \%\Delta L_C$
 - Hence $MPK_C \searrow$ and thus $r_C/p_C \searrow$ and $r_C/p_F \searrow$
 - So the welfare of capital owners in C decreases
- What would happen to welfare of all factors if productivity in *C* sector had increased (*MPL_C* and *MPK_C* shift up) instead of *K_C* increase?

Effects of Capital Accumulation or Productivity Increase for a Large Economy

- What would happen if this country were large enough to affect world prices?
 - Capital accumulation in ${\cal C}$ or productivity increase in ${\cal C}$ will lead to growth biased towards ${\cal C}$
 - What effect will this have on the world equilibrium trade price p_C^T/p_F^T and the reallocation of labor and output between F and C?
 - $p_C^T/p_F^T \searrow$ and hence Q_C/Q_F and $L_C/L_F \nearrow$ by less than when $p_C^T/p_F^T \rightarrow$
- What would be the consequences for the associated welfare effects?
 - This price change improves welfare for capital owners in *F* and reduces welfare for capital owners in *C*

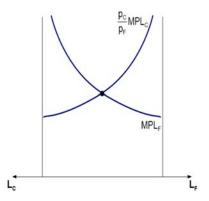
Who Favored Immigration in the United States? Capitalists, Landlords, or Labor Unions?



Image is in the public domain.

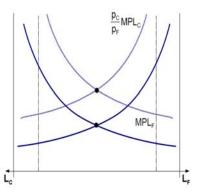
Effects of an Increase in Labor Endowment

- Now consider an increase in the total labor endowment L
 - What happens to the allocation of labor across sectors?



Effects of an Increase in Labor Endowment

- Now consider an increase in the total labor endowment L
 - What happens to the allocation of labor across sectors?



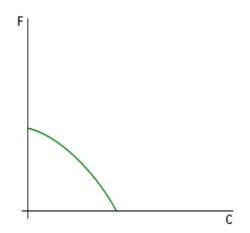
• Some of additional labor goes to both sectors, so $L_C \nearrow$ and $L_F \nearrow$

14.54 (Week 7)

- What happens to the welfare of workers?
 - $w/p_C = MPL_C \searrow$ and $w/p_F = MPL_F \searrow$ since $L_F \nearrow$ and $L_C \nearrow$
 - So the welfare of workers falls
- What happens to the welfare of capital owners?
 - $r_C/p_C = MPK_C$, \nearrow since L_C , \nearrow and $r_F/p_F = MPK_F$, \nearrow since L_F , \nearrow
 - At a constant p_C^T / p_F^T , then $r_C / p_F \nearrow$ and $r_F / p_C \nearrow$
 - So the welfare of both capital owners increases
- In the 1920s , the U.S. imposed tight immigration restriction, largely because of labor unions

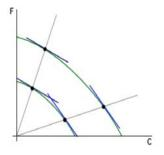
Proportional Accumulation of All Factors

• What happens to a country's PPF if all factors increase by the same proportion?



Proportional Accumulation of All Factors

• What happens to a country's PPF if all factors increase by the same proportion?

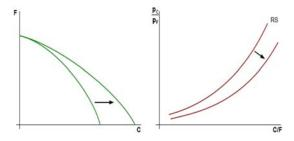


- Consider the production point on the new PPF where labor allocation is chosen such that L_C and L_F increase by same proportion as K_C , K_F , L
 - Then Q_C and Q_F increase by this same proportion and MPL_C and MPL_F remain unchanged
 - So this growth must be unbiased

14.54 (Week 7)

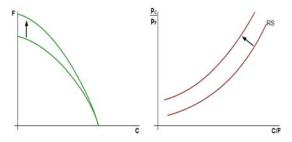
Disproportionate Accumulation of Some Factors

- What happens to PPF and RS curve if K_C increases proportionately more than K_F and L?
 - Assume that $K_C/L \nearrow$ while $K_F/L \rightarrow$
- Growth will be biased towards C



Disproportionate Accumulation of Some Factors (Cont.)

- What happens to PPF and RS curve if K_F increases proportionately more than K_C and L?
 - Assume that $K_F/L \nearrow$ while $K_C/L \rightarrow$
- Growth will be biased towards F

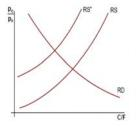


The Relationship Between Factor Abundance and Comparative Advantage

• Now assume that there are 2 countries who share the same technologies (productions functions) but have differences in their relative endowments of factors such that:

$$rac{K_C}{L} \geq rac{K_C^*}{L^*}$$
 and $rac{K_F}{L} \leq rac{K_F^*}{L^*}$

• What is the pattern of comparative advantage between these 2 countries?



Home has a comparative advantage in C, Foreign in F

14.54 (Week 7)

- In sharp contrast to Ricardian model, the import competing sector does not 'disappear' when a country opens up to trade
- There is a very strong effect of changes in relative prices p^T on the distribution of income and welfare across factors
- Even when countries share the same technologies, differences in factor abundance lead to differences in comparative advantage and hence aggregate gains from trade
 - In the Ricardian model, there is no motive for trade if countries have the same technologies
- Improving the flexibility of factors across sectors mitigates the distributional consequences of trade
- Question for next chapter/topic: What happens when specific factor can be reallocated across sectors in the long run?
 - Are we back to the Ricardian model?

MIT OpenCourseWare https://ocw.mit.edu

14.54 International Trade Fall 2016

For information about citing these materials or our Terms of Use, visit: https://ocw.mit.edu/terms.