A Bad Slide is one that contains too much information for the audience to read and to understand in the time in which you are going to have the slide projected

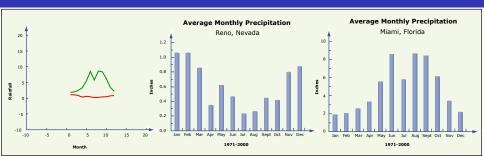


Image by MIT OpenCourseWare.

Reno is in a drier region than Miami and so we would expect there to be less rain in any given month.

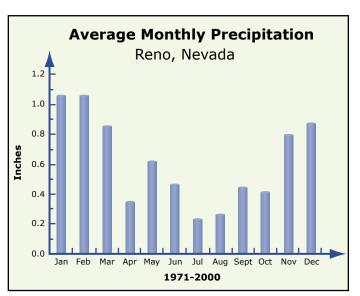
If we look at the data, we see that this is indeed the case.

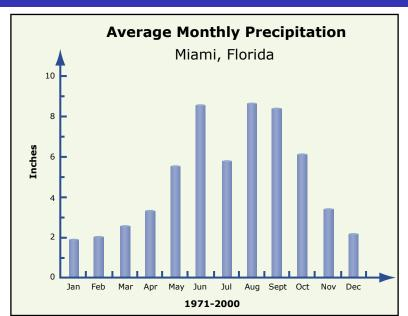
#### **Some Advice**

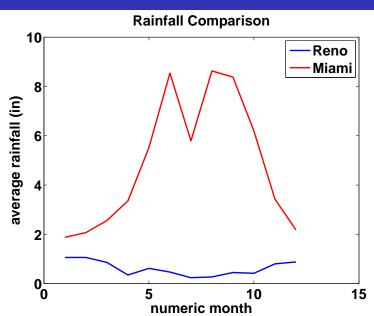
# **Everything** on a slide should be:

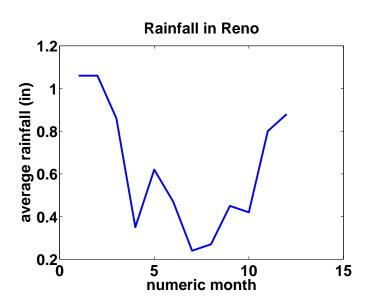
- visible
- useful
- clear

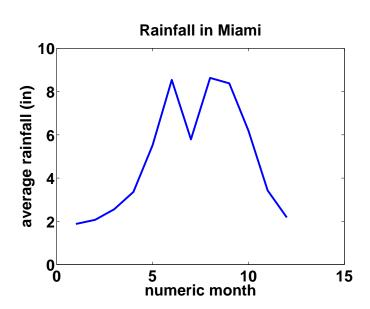
Never read your slides!!

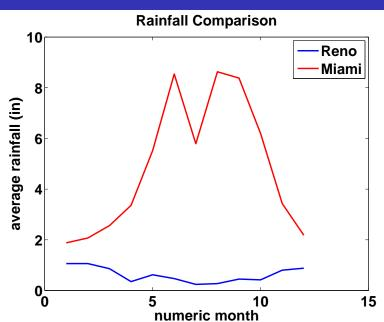












## A Bad Outline

- Introduction
- Methods
- Experimental results
- Interpretation of results
- Conclusions

#### A Better Outline

- Why rain is nice
  - Who likes rain
  - Who doesn't like rain
- Where rain is expected
- Where rain is observed

MIT OpenCourseWare http://ocw.mit.edu

12.445 Oral Communication in the Earth, Atmospheric, and Planetary Sciences Fall 2010

For information about citing these materials or our Terms of Use, visit: http://ocw.mit.edu/terms.