NAME_______TA______Section #_____

7.012 Problem Set 2

FRIDAY September 17, 2004

Answers to this problem set must be inserted into the box outside

Problem sets will NOT be accepted late. Solutions will be posted on the web.

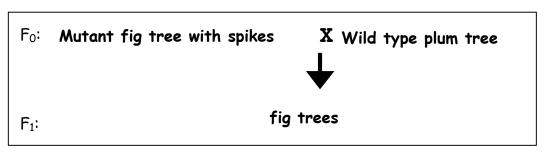
Question 1

a) What is the molecule shown below?

- b) What kind of bonds are indicated by the gray lines?
- c) Identify the purines and pyrimidines shown.

Harry studies plum tree genetics.

He had a pure-breeding mutant strain of plum trees that has two unusual characteristics; the mutant tree produces figs instead of plums and there are huge spikes growing out of the branches. Harry crossed the mutant with a pure-breeding wild-type plum tree. The F_1 progeny produce figs, but have no spikes.



a) For each pair, circle the dominant phenotype.

Plums Figs

Spikes No spikes

b) Harry performed a backcross of an F_1 individual with an F_0 individual from the mutant strain. If there are $\bf 32$ progeny trees from this cross how many trees have each of the following phenotypes?

Figs, spikes _____

Figs, no spikes ____

Plums, spikes ____

Plums, no spikes _____

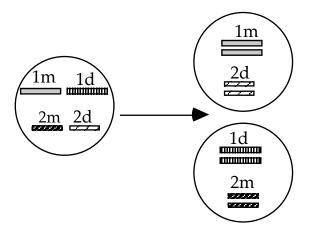
Harry performed a test cross of an F_1 individual (from the very first cross) with a tree exhibiting both of the phenotypes that you have identified as recessive. He got progeny with the following characteristics.

Phenotype	# of individuals in F2 generation
Figs, spikes	897
Figs, no spikes	97
Plums, no spikes	903
Plums, spikes	103

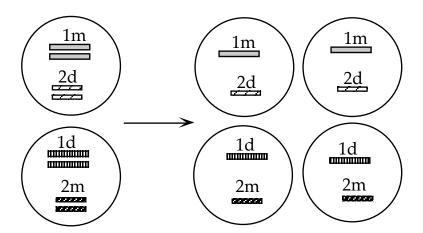
c) What your wo		ombination fre	quency b	etween the	e" <i>fig</i> " and '	the " <i>spike</i> "	genes? Sho)W
be used	to make mo viously dete	ly identified a agic wands. The crmined to be	ne gene t	hat produc	es this phe	enotype (the	e "wand" ge	
and "wa	nd" genes o	oove data, the on the chromo een them the	some. D	raw them	below nami			
	Arrangem	ent 1:						
_								
	Arrangem	ent 2:						
_								
e) What	t experimen	t could Harry	perform	to disting	uish betwee	en these tw	o possibilit	ies?

The following diagrams show a diploid cell with 2 chromosomes, 1 and 2. The chromosome derived from the mother is denoted "m", and the chromosome derived from the father is denoted "d".

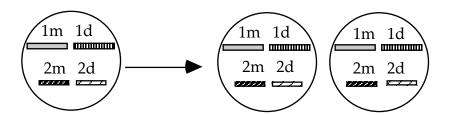
a) The picture below shows the end of mitosis/meiosis I/meosis II. (Circle one.)



b) The picture below shows the end of mitosis/meiosis I/meosis II. (Circle one.)



c) The picture below shows the end of mitosis/meiosis I/meosis II. ($\it Circle one.$)



d) In which stage of mitosis or meiosis does most of the recombination occur? Explain why.

It is Year 2030, and the first "personned" expedition to Mars is successful. (With the invention of impulse engines and inertial dampers, this is a trivial accomplishment.) A stunning discovery is made: There is life on Mars! There are round, purring fuzzy, friendly, furry creatures that come in 3 colors: Plush Purple, Ruby Red and Bright Blue.

They are dubbed "Martianiti tribbli", "tribbles" for short (an allusion to an archaic 20th Century television show).

The MIT rocket scientists come to you, a renowned geneticist, Prof. Seven O. Tu to solve the mystery of tribble coat inheritance.

Here are the facts.

Complementation

The scientists can get pure breeding lines of Blue and Red tribbles, but cannot get pure breeding Purple tribbles.

Cross 1: Blue x Red

F1: All Purple tribbles

a) What is the inheritance pattern for coat color? (Circle one)

Dominant

b) What is the predicted ratio of Blue: Red: Purple tribbles for each of the following crosses?

Recessive

Codominant

i) Cross: Red x Purple

F1: Blues:_____ Purples: _____

ii) Cross: Purple x Purple

F1: Blues:_____ Reds:_____ Purples: _____

iii) Cross: Blue x Blue

F1: Blues:_____ Purples: _____

X-Linked

Question 4 continued

You find that there is another gene locus (Albino) that controls coat color and is **epistatic** to the red/purple/blue color locus. When (and only when) a tribble is homozygous "aa" for this locus, it is pure white, "albino". (Assume that allele B codes for Blue color and allele b codes for Red color.)

c) Predict the coat color for tribbles with the following genotype:

i) Genotype: BB aa ; Phenotype: _____

ii) Genotype: BB AA; Phenotype: _____

iii) Genotype: Bb Aa ; Phenotype: _____

iv) Genotype: bb aa ; Phenotype: _____

d) Fill in the ratio of progeny classes from the following crosses.

Cross	Purple Progeny	Blue Progeny	Red Progeny	White Progeny
BBAA				
X	1	1	0	0
Bbaa				
BbAa				
X				
BbAa				
Bbaa				
×				
BBaa				
Bbaa				
X				
bb A a				

A woman with blood type O has a child with blood type O. She claims that a friend of hers is the child's father. In the ABO system, I^A and I^B are both dominant to i and are codominant to each other. ABO genotypes are summarized below and described on page 211 of the 1^{th} edition of Freeman.

a) Her friend's blood type is A. Can he be excluded as the father on this evidence alone?

b) Does the fact that the accused man's mother has type A and his father has type AB exclude him from being the parent?

c) Does the additional information that his mother's parents are both AB permit him to be excluded?