#### UNITED PARCEL SYSTEM

HEADQUARTERS: ATLANTA, GA

### (WORLD'S LARGEST EXPRESS CARRIER & LARGEST PACKAGE DELIVERY COMPANY)

- 24/7 DELIVERY
- 4 HOURS "URGENT" DELIVERY
- 180 COUNTRIES
- PICK-UP W/I <u>60-90 MINUTES</u> OF COMPUTER ORDER RECEIPT
  - REAL-TIME TRACKING (BAR CODE/ WIRELESS TRANSPONDERS-PDA)
     7 MIL. "ON-LINE" QUERIES PER DAY

### **UPS RETAIL "STORE"**

(INPUT TO PACKAGE / PARCEL DELIVERY SYSTEM)



# UPS "FULL-SERVICE" PACKAGE / PARCEL RETAIL SYSTEM



#### UPS (CONTINUED)

• SYNCHRONIZED TRUCKS / PLANES/
TRAINS (FOR CROSS-COUNTRY DELIVERY)

.CHRISTMAS WEEK (19 DEC.)

.18,000,000 PACKAGES(210per sec.)

.35% SURGE (13.6 M PER DAY AVG.)

.<u>UPS AIR</u>: 4.5M packages 24 DEC.

.ADDED 12 A/C TO 600 A/C FLEET

# LD-3 & LD-4 CONTAINERS ENROUTE UPS 747 FOR LOADING



### UPS DAYLIGHT LOADING



## UPS 747 FREIGHTER WITH LD3 CONTAINERS



### UPS RETAIL DELIVERY



### 200,000 BROWN TRUCKS; 400,000 PEOPLE!\*



\* INCLUDES 60,000 SEASONAL WORKERS FOR CHRISTMAS RUSH









#### **FEDEX**

HEADQUARTERS: MEMPHIS, TN

.EXPRESS DELIVERY TO 211
COUNTRIES
.REGIONAL "LESS THAN
TRUCKLOAD" DELIVERY OF
HEAVY WEIGHT FREIGHT

. <u>NON-STOP</u> "DOOR-TO-DOOR" DELIVERY OF <u>TIME-CRITICAL</u> SHIPMENTS

. FEDEX BOUGHT AMERICAN

FREIGHTWAYS, RTS AND VIKING TO COMPETE WITH UPS FOR GROUND MARKET

### FEDEX "RETAIL" STORE



### FEDEX RETAIL "DROP-BOX"



## TIME-CRITICAL DROP-OFF SYSTEM



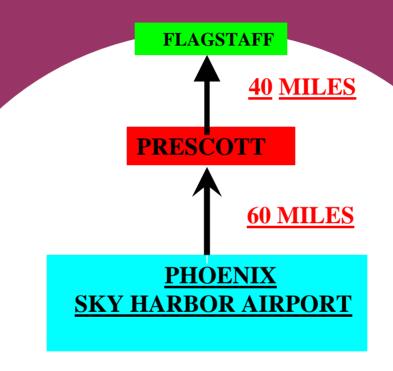


**←** 5:45PM CUT-OFF

## FEDEX TRAILERS UNLOADING (SKY HARBOR AIRPORT-PHOENIX)



#### MARKET CONSTRAINT



MARKET AREA CONSTRAINED
BY "DRIVE TIME" FROM RETAIL
PICK-UP BOX CONSOLIDATION TO AIRPORT !!



### MD-900 EXPLORER UTILITY HELICOPTER (NOTAR)

.CARGO DELIVERY
TO OIL RIGS, REMOTE
DRILLING SITES
. CORPORATE DELIVERY
OF HIGH PRIORITY
DATA, PACKAGES,
PARTS
. SMALL PACKAGE
DELIVERY WAS A
DESIGN CONSIDERATION



### MD-900 CARGO CAPACITY




## FEDEX LD-3s AWAITING LOADING



### FEDEX PARETO ANALYSIS OF "DELIVERY FAILURES"

- PERCENT OF PACKAGES <u>NOT BEING</u>
  <u>DELIVERED BY "10 AM NEXT DAY"</u> WAS
  ANALYZED (e.g. 1 1/2%)
- EACH FACTOR ANALYZED (WRONG
- ZIPCODE, ROUTING MISTAKES, LOST PACKAGES, ETC.
- A FEDEX V.P. WAS ASSIGNED TO ELIMINATE EACH FAILURE CAUSE
- THE <u>"SEE THROUGH"</u> CONTAINER WAS THE SOLUTION TO SMALL PACKAGES "LOST" IN THE BOTTOM OF CONTAINERS!!

## "SEE-THROUGH" CONTAINERS



### FEDEX "VIRTUAL INVENTORY SYSTEM"

- PIONEERED <u>SOFTWARE</u> TO PROVIDE "<u>SEAMLESS</u>" <u>INTERFACE</u> FROM:
- PRODUCT DESIGN
- ORDER PLACEMENT
- RAW MATERIAL P/U & DELIVERY
- FINISHED PRODUCT PICK-UP &
- DELIVERY TO END CUSTOMER

  FEDEX PROVIDES ALL PICK-UPS AND
  DELIVERIES WORLD-WIDE

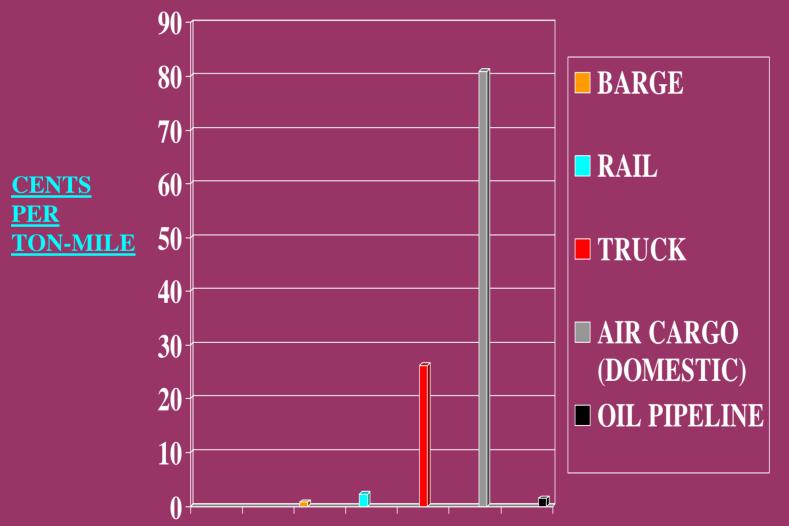
**COMPANY CAN OPERATE WITH ZERO INVENTORY!!!** 

### FEDEX: SUPPLY CHAIN SOLUTIONS

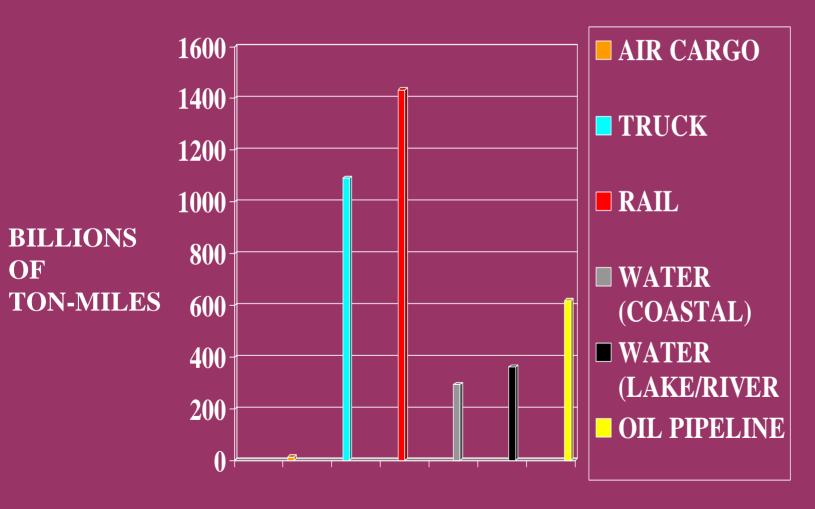
- PROVIDE <u>WAREHOUSING</u> AT <u>MEMPHIS</u> FOR CUSTOMERS
   WANTING TO OFFER 1 or 2 DAY
   DELIVERY OF CRITICAL ITEMS
   WORLD-WIDE (CATERPILLER TRACTOR)
- OFFER CUSTOMS BROKERAGE,
  INTERNATIONAL OCEAN FREIGHT
  FORWARDING, TRADE FACILITATION

# WHERE IS THE MARKET FOR AIR CARGO EXPECTED TO GO?

### AVERAGE FREIGHT REVENUE PER TON MILE

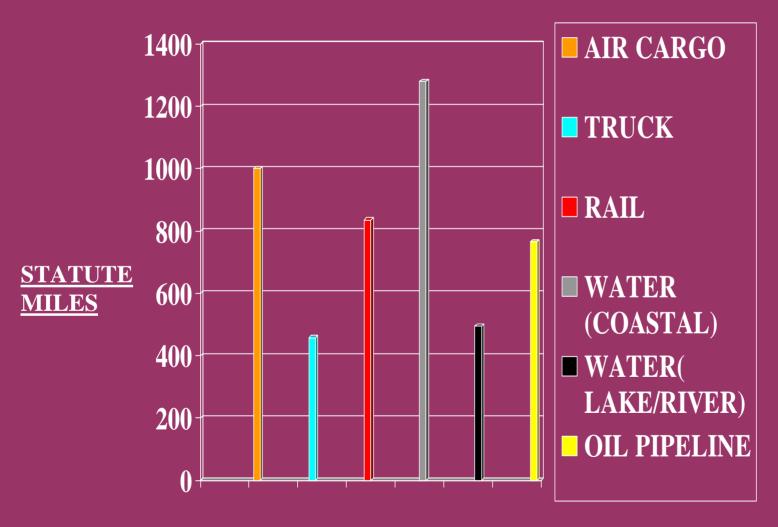


#### U.S.TON-MILES OF FREIGHT

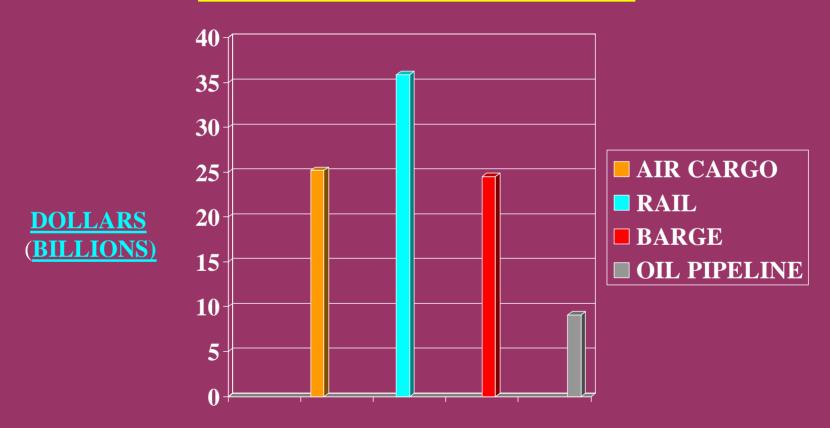


#### AVERAGE LENGTH OF HAUL

#### DOMESTIC FREIGHT



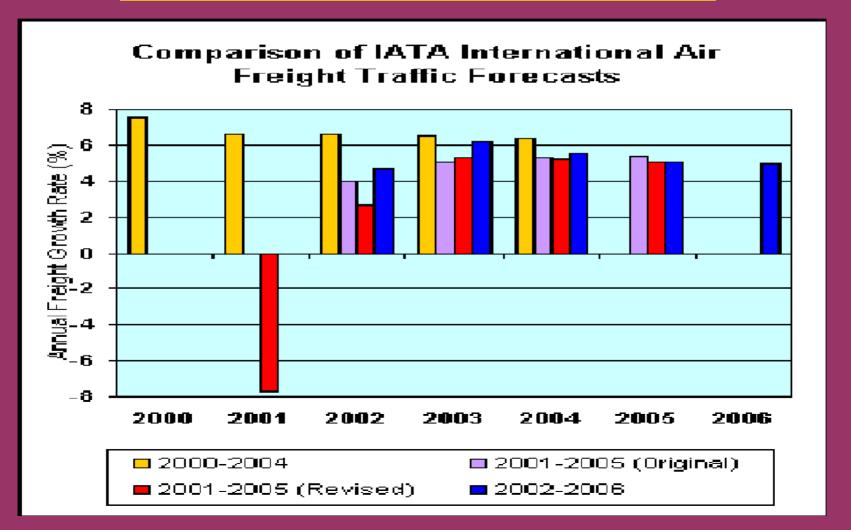
### TOTAL U.S. FREIGHT EXPENDITURES



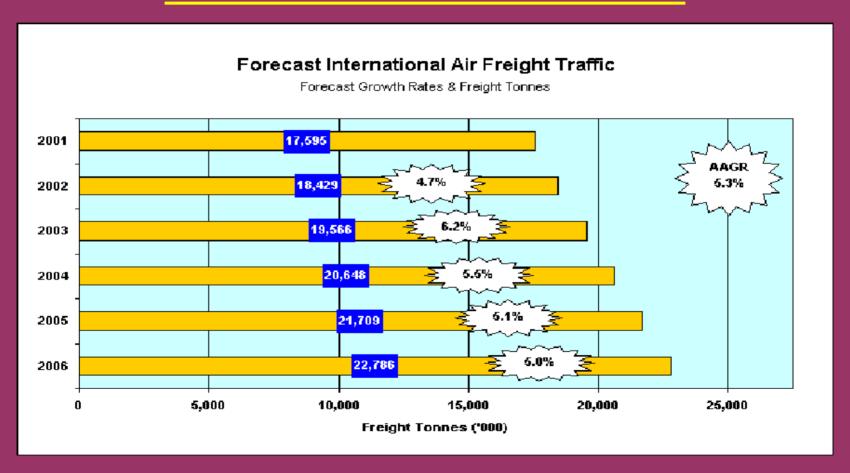
**NOTES**: 1.INCLUDES INFRASTRUCTURE COSTS, TAXES, SUBSIDIES, AMTRAK

SOURCE: "TRANSPORTATIN IN AMERICA-2000", 2001

### IATA INTERNATIONAL AIR FREIGHT FORECASTS



### INTERNATIONAL AIR CARGO FORECAST



### ICAO AIR CARGO FORECAST FOR THE YEAR 2010

#### WORLDWIDE

	ACTUAL	ACTUAL	FORECAST	AVERAGE GROWTH RATE	
	<u>1989</u>	<u>1999</u>	<u>2010</u>	<u>1989-</u> <u>1999</u>	<u>1999-</u> <u>2010</u>
FREIGHT TONNE - KM - MILLIONS	57,215	108,043	202,650	6.6%	6.0%
NOTE: EXCLUDES CIS SOURCE: ICAO FORECAST (2002)					

#### ICAO REGIONAL FORECAST OF AIR CARGO FOR 2010

(FREIGHT TONNE -KILOMETRES IN MILLIONS)

	<u>1989</u>	<u>1999</u>	<u>FORECAST</u> <u>2010</u>	RATE 0F GROWTH 1989-1999	RATE OF GROWTH 1999-2010
AFRICA	1,176	19,693	3440	5.3%	5.0%
ASIA-	15,634	37,564	83,000	9.2%	7.5%
PACIFIC					
EUROPE	19,246	31,193	52,120	4.9%	4.5%
LATIN	2626	4221	6950	4.9%	4.5%
AMERICA					
NORTH	15,962	29,028	51,000	6.2%	5.0%
AMERICA					
<u>SOURCE</u> : ICAO 2010 FORECAST					

#### OUTLOOK FOR AIR CARGO

- WORLD <u>AIRLINE PAX TRAFFIC</u> FORECAST TO GROW <u>1999-2010</u> @ 4.5%
- WORLD <u>AIR FREIGHT</u> GROWTH <u>1999-2010</u> FORECAST @ 6.0%
- . <u>ASIA-PACIFIC REGION</u> EXPECTED TO DOMINATE AIR FREIGHT GROWTH MARKET
- . <u>UNIT COSTS</u> (OPÉRATING COST PER AVAILABLE TONNE-KILOMETERS) (ATK) <u>DECLINED</u> AT AN AVERAGE <u>ANNUAL RATE</u> OF 3.0% FOR PERIOD 1960-1999)

LARGER, MORE EFFICIENT FREIGHTERS ARE MAKING AIR FREIGHT MORE COMPETITIVE!

#### **CONCLUSIONS**

- AIR CARGO MARKET IS TIED TO WORLD GDP; ALMOST A LEADING ECONOMIC INDICATOR
- <u>USED</u> PAX AIRCRAFT CONVERTED TO FREIGHTERS ARE <u>COST-EFFECTIVE!</u>
- CORPORATE FOCUS ON <u>"LEAN"</u> HAS

  DRIVEN INTERNATIONAL AIR CARGO

  GROWTH
- AIR CARGO IS <u>RAPIDLY GROWING NICHE</u> IN TOTAL CARGO MARKET!!!